

A free to download Magazine dedicated to Commodore computers.

Issue 68



(C)Arcadestation 2012

CONTENTS

ED	іт	ΛĽ	этл	T
Eυ	11	Uľ	ЧA	

PAGE 4

PAGE 8

Commodore Free E-Cover Tape #4



NEWS

COMMODORE 64 ASTERIODS EMULATOR PICTURE RIPPER	PAGE 12	SUECK GAME RETRON c64 TAPCLEAN FRONT END	PAGE 25
TRACKMOLINKER V1.2 RELEASED	PAGE 13	S-Blox V1.0 RELEASED	PAGE 26
Bongo cruncher RELEASED	PAGE 14	RGCD NEWSLETTER FEBRUARY 2013	PAGE 27
REVENGE OF THE TOMATO	PAGE 15	IndieGO!: A proper open Video Game Console	PAGE 30
Hoxs64 v1.0.8.1 RELEASED	PAGE 16	Cinemaware is Back on AmigaOS! SuperPet .D80 images	PAGE 31
BLOK COPY - PETSCII EDITION SHEEP VS. FOX	PAGE 18	Amazon.com now selling Dave Haynie's Deathbed Vigil video	PAGE 32
RETRO ASYLUM PODCAST: TOP TEN COMMODORE 64 GAMES	PAGE 19	C64List Commodore USA's C64x Creator & Celebrity Barry Altman	n dies
COMMODORE PLUS 4 HIRES PICTURES FLUFFY AMIGA BOING BALL AVAILABLE		Revival Studios NEWS	PAGE 34
VideoClipper v1.1 FORM THE AMIGA STEFAN EGGERS NEW PROJECT C64 - EDITION 30	PAGE 20	C64 FILE BROWSER THYX SECOND STUDIO ALBUM "BELOW THE CITY"	PAGE 35
STREET BATTLE RELEASED vic 20 FOREST GLIDER RELEASED vic 20 DIGITAL TALK ISSUE 96 RELEASED	PAGE 21	ANNOUNCING THE FIRST EVER VINTAGE COMPUTER FESTIVAL SOUTHEAST	PAGE 37
Olympic Dash RELEASED FOR THE VIC DONT BLOW IT RELEASED vic 20	PAGE 22	New product from the maker of 64HDD TND NEW GAME SUECK COMPO GAME	PAGE 38
magiTOOL RELEASED FOR THE VIC DIESEL DUEL RELEASED DICKINSON ON THE C128, GEOS,	PAGE 24	64 COMMERCIAL (AMATEUR)	PAGE 39

ASSEMBLOIDS RGCD CARTRIDGE GAME REVIEW PAGE 41 COMMODORE FREE REVIEW OF Spike/MineStorm Cartridge PAGE 42 COMMODORE FREE REVIEW THE LAST AMAZON TRILOGY AFFECTIONATELY CALLED THE LA TRILOGY PAGE 45







TIME

REWINDING

MICRO MART



Alien Bash

GAME BU TONE M

LIMIT

ORIGINAL ALIEN BASH GAME CALTER BI

ARTWORK ? ALIEN BASH STORY COMMODORE \$1/188

Editorial

AHHhhh I still seem to be playing catch-up on all the new releases for Christmas and the New Year, Many thanks to all the people who sent me information; or pointed me in the right direction for the News section of the magazine (yep its the largest section this month again). I did have 2 people volunteer to submit material; so I thought I would be home and dry with this issue, and maybe even push it out as an early release! Sadly; and even after various emails; the contributions never materialised, emails dried up and have left me with a very empty magazine this issue.

So....

in this issue we have lots and lots of a news and a few games reviews; and that's about all sorry! Although I have been asked to provide more reviews; so at least someone will be a happy bunny when they read the magazine this month. It would seem we have loads of new Vic 20

games being released, and or worked on or appearing for the first time after completion many years ago! So some new releases are older titles that have raised their heads, again; having just submerged their heads above water for the second time and been just sighted on the radars of Commodore users worldwide!

Interesting too (and you will read about this in the news section) that the Commodore club FCUG decided to do a remake of the original Commodore sx64 commercial "keeping up with Commodore" I think this commercial was never released in the UK. (well I don't remember seeing it in my "Ahem" youth or youf) the remake is quite an amusing tribute to the machine, personally I was never taken with the original advert anyway; as it all seems a bit to camp for me! Also in the news in a link to the original advert so you can see how good or bad it was when originally released.

Commodore Power problem

I recently ventured back into my Den/Man cave/Computer room; not that unusual but this year it's been some time since I went in to check on my Commodore setup. I have one machine at the door with uIEC and cables ready to hook up to the downstairs TV and do some testing as and when I see or review titles for the magazine. However the rest of the room homes about; 5 commodore 128D computers a couple of 128 CDr machines, 2 vic20 computers an Amiga 600 Amiga 1200 and an Amiga 4000/25, I sold my 500 and wished I never had done! oh and of course a few breadbin c64`s and 4 c64 mark 2 or c64c a c64GS that seem to develop a new fault each time I try to power it on! And various cable boxes and drives and accelerators; along with cupboards stuffed full and bulging of games paperwork and educational titles.

Every time I enter the room; I play around on the premise that I am actually tidying up the room, although after 30 minutes; it normally sees me loading a game on a system, just really to test everything is working; as if it would stop because I have tided a cable up or a piece of paper. Either that or to get out of the act of physically tidying up of the room; I think in reality its the later of the 2 operations. Because as soon as a machine is on; you can stride over all the clutter and seem to put on "man blinkers" and forget the room looks like one of those Hoarders rooms on cable TV. Piled high in the miss guided conception that at some point in time; I will use all the stuff I have; well let's just say; "collected from various sources over the previous years."

Anyway;

after a small amount of play tidying; I got on with the real reason I went into the room, and that was to check everything was working!

I turned on the Commodore 64 at the mains and then turned on the TV, Now the TV is an old CRT that I found in a skip; well; actually the owner was throwing it away; when I went to relive our house of some recyclable products. I asked the owner "what was wrong with the TV". he said they "bought a flat panel" and no one wants these old things now! I asked if it working "yes" he said; so I relived him of the TV. and quickly headed back home; setting it up in my room before my good lady found out I went to get rid of "stuff" but came back with more "stuff" in its place! (at least I took a car full and just came back with 1 TV)

The TV was cleaned up and took place in the "Man cave" after it had been checked to see if it worked,(and it did) the picture is excellent using an s-video connector from the c64's AV port; its actually a better picture than my 1084! and the new TV has a flat faced screen so the glare is less. Anyway I am moving away from the topic here... which was......ermm

So....

With the TV turned on; I flicked the power switch on the side of the Commodore 64 and

"nothing"! no power no light "nothing"; I tried another Commodore and this was just the same! So after some trouble shooting; you know the usual; like looking at the fuse in the extension lead; then the fuse in the Commodore machines; I decided to try the machine outside the door; as I knew this was working. And just to make sure it was; I took the machine down stairs and plugged it into the TV. in the living room.

Once connected ;"boom" picture came straight up without problems. I picked up my C64 from the living room and took

it back upstairs to the "Man cave", connected it all back up and flicked the switch;


"nothing" after pondering on the problem for some time; I started thinking about loyalties people have to machines. I mean you have Apple users who own iPhones, iPads and Macs and wouldn't buy anything else, they often hate windows machines and of course Microsoft. You have Microsoft people who love the upgradability of the Pc clone; and can often over look small crashes (not that apple machines don't crash that is) heck even my "generic Android phone" has had its moments; where I fixed it with a power off and back on again!

Then I thought back to school where people fought over Commodore and Sinclair (mine is faster, yeh but mine has better music and graphics, technically mine is superior because....etc...) and sometimes people are blinded by buying into one technology or even a brand. I must admit; I was swayed to a BBC micro as well; although I never actually persuaded my parent to buy me one of these; not as well as a Commodore 64 and a Vic. One of my friends had a BBC , and a copy of Elite, we played the game to death, and I still think it's the best version of Elite ever released.


Now don't get me wrong; I loved the Vic and the Commodore 64 but when it was time to upgrade; I looked over the Atari St range of machines, and it was a tough call; but for me the Amiga 500 won, (now that is a long story as to why) the same happened when I was upgrading to a 4000 I went for this in favour of the Atari falcon, nut again it was a close call. However when Tempest came out for the Atari Jaguar and then doom! I was very swayed toward this console over the Cd32; in the end however I couldn't decide between the two and bought neither machine! So really I am not a True heads down Commodore user; and I know various machines have faults, anyway after dwelling on this I realised something! Something rather stupid, and to do with faults!

We had an electrical fault; and they changed the main feed to the house because it was live! When they did; they had to power off the fuse box or consumer panel, when it was powered back on; the lights in the kitchen didn't work because they had "tripped out"! the fuse had clicked off because it was very sensitive, clicking it back on caused them to flicker to life.

So I went down and checked the switch marked "Man Cave sockets" on the distribution panel, and it was one of those moments Homer Simpson has where he shouts "DOH" I flicked on the switch and ran back upstairs to see 3 machines and TVs instantly power on and flicker into life, I then opened a drawer and found my long lost Commodore 16 right next to a Commodore calculator! And put on my



OMMODORE



AVAILABLE IN 2 OPTIONS:



Connect to Internet Services from a stock Commodore computer.

INTERNET +RS-232

RS-232C port to connect to other

Same as above, but includes a standard

INTERNET ONLY

USER PORT DEVICE COMMUNICATES OVER ETHERNET INSTEAD OF TELEPHONE LINE

EASY TO PROGRAM

Simply open an RS-232 file and then send data. For example:

- 10 OPEN 2,2,2,CHR\$(10) 20 PRINT #2, "MY DATA" 30 CLOSE 2

FIND OUT MORE AT:

RS-232 equipment

http://www.CommodoreServer.com



TAKE CONTROL OF YOUR DISK COLLECTION

D64 Disk Management for your Commodore Computer

Never before has there been an Internet-based disk management system and software download center for Commodore computers! Access, upload and view disks right from your Commodore computer.

UPLOAD YOUR DISKS TO: http://www.CommodoreServer.com



Gamer? Collector? Both? BPM will give you the edge!



Never again be shut out of an auction !

Your personal address, in 6 countries !

Buy even from sellers that refuse to ship to your country !

Forward everything home in one combined shipment and save on postage costs !

1 month free membership! Code: CBMFREE

bpm-lux.com

Commodore Free E-Cover Tape #4

By Richard Bayliss

LOADING ... PLEASE WAIT

Did you enjoy issue 67's cover tape. We had some less exclusive material, but do our best to keep the tape going. We have two exclusive games, courtesy with Alf Yngve and Christian Siege. A playable preview of an upcoming RGCD+Psytronik Software game title. There is also a very handy utility on the cover tape as well, which we have found on an old Public Domain utility disk.

While we are on the subject of the Commodore Free E-Covertape. As you may know, these days it is very difficult to find new exclusive material for the C64 cover tape. If you are a programmer, or created anything using any particular game creator, without any form of copyright infringement, please send us your submission. We will be happy to master the program on to the cover tape for you.

Finally, you may have noticed we have a brand new feature has been added to Thunderload – Series Six, with huge thanks to whoever requested this option. The loader now has a special "Load complete, press space" message for after loading has successfully finished. We have also increased the loading speed, to a possible high speed. This is only for a trial period. If the loader speed fails a lot on native C64 tape



decks, please let me know at

richardbayliss.c64(a)gmail.com and I'll decrease the loading speed for the next cover tape

GRAYHAWK 2013 (C)2013 TND Games and Alf Yngve

Game design + Graphics – Alf Yngve Front End code and Music – Richard Bayliss Title screen logo – Johan Janssen

Alf Yngve has kindly produced us exclusively for Commodore Free this nicely polished Shoot Em Up Construction Kit title. Alf has been well known for many of his classic SEUCK titles, and his amazingly clever tricks for his games. However; Grayhawk 2013 is yet another of his promising games. This time it is a vertical scrolling blaster, inspired by Firebird Software's Warhawk (Originally created by Proteus).

It is the year 2167 and planet Earth is under a major threat of an alien invasion. That's right – an alien invasion. According to our satellites, aliens are gathering forces on various asteroids. They are even gathering resources to build a deadly weapon. That of which is a huge threat to not only Earth, but the entire solar system.

We have sent out Grayhawk ships into space, to find out what is going on – and we have discovered, the aliens are maintaining sources to build a huge intergalactic bomb. One of which could make a huge impact on all of our planets.

As a Grayhawk pilot, you have been assigned to fly through each giant asteroid, shutting down all alien defences. Simply by zapping lasers at them. Unfortunately you will not be alone in each asteroid. The aliens are also ready to do battle against you. Shoot all aliens in sight, or try to avoid them. The aliens are that hostile, they will try to fry your ship. Can Earth be rescued or will the entire universe be penetrated by the alien's mega weapon?



Commodore Free E-Cover Tape #4

By Richard Bayliss

Sheepoid DX Demo

(C)2013 Psytronik Software and RGCD

Programming and Sound : Richard Bayliss Graphics: Trevor Storey Music: Richard Bayliss

Usually we are putting full games on to the cover tape. This time, we are happy to bring you an exclusive playable demo of a brand new game I have been writing for the RGCD cartridge and Psytronik Software. It is a game called "Sheepoid DX".

For those of you who remember Sheepoid, this game is a deluxe version of the crazy game. This game was of course inspired by Laser Zone by the Yaktastic Jeff Minter.

This demo version of Sheepoid DX features smarter graphics and sounds, and also 4 fun levels with really nice in game graphics and effects. The type of effect you would expect with a Psychedelic game. Unlike the original Sheepoid, there are no silly quotes at the top of the screen. This was to make way for the clever warp laser effects for where the aliens enter the screen.

Alien presence has been spotted down on Earth. It looked like a harmless space craft at first, but we wanted to be sure. So sent two sheep (the sheepoid) into the space craft. Looking through the cameras, we have discovered warp tunnels inside the ship. The sheep was then sent through the warp hole to each deck on the ship – The neon vortex.

Wormhole Ride

(C)2013 ColorClash Software

Programming: Christian Siege Graphics: Christian Siege Music: Richard Bayliss

This is an enhanced BASIC programmed game, in which has been written exclusively for this issue's cover tape. The music in the game is a rendition of the 1969 soundtrack, Popcorn by Gershon Kingsley. C64 conversion by yours truly :) This game feels like one of those BASIC type in games, which you get from a programming book. Thus next week, we will be doing our own type in special.

The aim Wormhole Ride is to guide your shuttle through 5 levels of the wormhole. The only trouble is that the Wormhole is not a straight forward path. The path has been badly built, which means that you are in for an uncomfortable ride. Therefore you have to dodge the rocky walls and avoid crashing into those. One slight hit, and your ship becomes space garbage.


Using a joystick In port 2. Guide your sheepoid and blast aliens with the bleat phasers. The problem is that you have a strange vision, and it is possible to shoot your own sheep as well. There are sheep in which you must rescue as well, simply by touching them. Transporting the sheep out of the neon vortex will result of a smart bomb. You can only carry ONE at a time. Try to avoid zapping the sheep, otherwise 1000 points will be deducted from your score. No matter how well you play, it is POSSIBLE to end up scoring no points at all :)

Sheepoid DX is going to be a game, given away in a double pack with Woolly Jumper V3 on disk, tape or cartridge. Please read the scroll text on the front end to find out more about this game. We hope you will enjoy playing it.



To move your player you need to keep tapping the A / D keys to move left/right.

Next issue: We'll be giving you a BASIC type-in game and bring you an enhanced version of it for the cover tape.



Commodore Free E-Cover Tape #4

By Richard Bayliss

Yucatan

(C)2009 Achim Volkers Programming: Achim Volkers Graphics: Achim Volkers Music: Achim Volkers

Here is yet another great fun game for this issue's cover tape. We were actually going to save this game for the next issue's cover tape, but we didn't want you to wait any longer. As Achim Volkers has done a great game, and it'd be a shame to not release this one on the cover tape.

You are an intrepid explorer, who is searching in the heart of the Yucatan forest, for artefacts to send back to the National Museum of Historical events. Unfortunately, the natives and the jungle critters don't like you very much. The natives want you out, and the critters, they just want you for lunch.

Your task is to explore the jungle and villages, and pick up the idol artefacts. You will have a fixed quota to pick those idols up. Some will be in awkward places, which will unfortunately be impossible to get. Luckily, help is at hand.

Strewn across the jungle are bombs. You can pick those up, and blow up anything in sight. Hint: only bomb awkward places, where you cannot get your hands on those idols. Do

6510+ Assembler

(C)Public Domain Software 1989 Programming: Dave Weaver Music: Perdita

I have been digging back through the old PD disks (Mixed Utilities 11), and I discovered this classic program. It is called the 6510+ Assembler by David Weaver. We have included both the installer and also the actual assembler, itself on to the cover tape. The installer will allow you to save a copy of the 6510+ assembler from disk.

Let's give you a brief description of what the 6510+ assembler is all about. The 6510+ Assembler is a BASIC line programming tool, which allows you to write in your own machine code programs. From a demo to a game. Of course you will need some programming knowledge. Which is why we have included some handy routines and a help file etc. :) To load either of those, use LOAD "",1 to load from tape. After loading a listing/help file, type LIST to view it, or type AS-SEMBLE followed by SYS49152 to try it out. Each listing uses the Spectacular turbo loader system, so that we can get the file name loaded much quicker. The examples we have on this issue's cover tape are:

NEXT ISSUE:

So then what is happening on the next issue of Commodore Free's cover tape? Well, we'll have some games maybe another playable demo, and maybe a handy utility. We also not waste those bombs. Also try to avoid placing bombs next to idols. Once they explode, the idols could be destroyed.

As soon as you have picked up enough artefacts, you must make your way to the end of the level, to move on to the next level. You will be rewarded bonus points for a level completed, then move on to the next stage. Where you have to match the quota once again. Can you complete all stages of Yucatan, or will the natives and critters prevent you from achieving your goal?



Hello World Border Widescreen Effect Smooth scroll routine

Next issue, we will be starting a fun and quick to learn tutorial on programming the classic 6510+ assembler and getting more out of it. We shall also be making use of the Machine



have something EXCLUSIVELY SPECIAL for the next cover tape. What ever it is, you're wondering, it is TOP SECRET. Nobody will know until issue 69 hits the scene.

BRINGING BRAND NEW GAMES TO YOUR COMMODORE

AVAILABLE ON CASSETTE TAPE AND AS DIGITAL DOWNLOAD



WWW.REVIVAL-STUDIOS.COM CBM PET - VIC-20 - COMMODORE 16 - COMMODORE 64

COMMODORE 64 ASTERIODS EMULATOR

Recently Richard Bayliss pointed me towards this page <u>http://web.utanet.at/nkehrer/</u> its an emulator for the Commodore 64 that runs the Atari classic game asteroids, here is some information about the program from the website and on the site is the PRG file to load and run on real Commodore hardware.

Asteroids Emulator on the Commodore 64 Since the nineties, arcade emulators like MAME can emulate the classics like Asteroids on the PC or the Mac. This program is an Asteroids emulator for the Commodore 64. The "emulation" of the arcade machine's CPU is done natively by the 6510 processor of the C64. The video and sound hardware is simulated by the Asteroids emulator program. In this way, the original arcade game program is executed and interpreted, and the original game play is (more or less) exactly reproduced.

Commodore Free

Its not silky smooth but its working, even the sound works!





PICTURE RIPPER

Written by Ejner of InZane

Now you can rip those pictures right out of memory on a Commodore 64, the Disk image download also has a couple of games, commando and international karate added as well as a Kola picture viewer.

Notes about the program from the author

Small Note to Picture Ripper This is a bug fixed version, first didn't exit to Basic properly. Now it also uses cartridge turbo! If the border turns red you are in emergency mode and the bottom part of the bitmap is corrupted. Don't worry, it will be fixed before save.

Download :

http://csdb.dk/getinternalfile.php/113136/picture-ripper.d64



TRACKMOLINKER V1.2 RELEASED

Notes from the Help file A bit changes in this version

bugfix when length saved file mod 254= 0 wrote bad last link - now repaired

1. Added parameter from cmdline for interleave value "-interleave \$0a" or "-interleave 10" that is this same

- \$0A now is a default value when You don't gave other parameter

2. Files longer than 255 blocks can be added - this is non-compatibile with determ. loader

3. Rechanged JSR \$f82b in loader code for Jiffy Dos compatible

4. Added ; before some lines in include file - check this

5. Added button for binding

"*.C64LINK" files - must be running program as admin for this - remember 6. Added button to sample create cmd line

7. Change interface loader

9. Additional functions for loader:

two types changedisk engine
get silent dir data

10. Relocator for prg file installer and

loader

WHEN YOU WANNA BINDING FILES RUN AS ADMIN CAUSE A TRACKMO-LINKER NEED REG. ACCESS

This trackmolinker is created for compatibility with a normal file system of 1541

and would be extended by Deterministic Loader.

You can use this one for building own d64 for Your demo...

FILES WILL BE PUTTED FROM TRACK 1,2,3... TO 35 (WITHOUT TRACK 18) WITH REQUESTING IN-TERLEAVE

You can use GUI to build own D64 trackmo disk

save project and make compilation from command line

INFO FOR LOADER ABOUT FILES ARE ADDED TO THE INCLUDE FILE "TRACKS DATA.INC" AND SAVE ON THE TRACK \$12 SECT \$02 IN OR-DER: OFFSET 0 - STARTTRACK FILES OFFSET 50 - STARTSECT FILES OFFSET 100 - BLOCKS LENGTH FILES OFFSET 150 - LO BYTE LOAD ADRESS OF FILE

OFFSET 200 - HI BYTE LOAD ADRESS OF FILE

HOW YOU SEE - 50 FILES PER ONE SIDE FOR TRACKMO WOULD IT BE SAVED - THATS ENOUGHT I HOPE :)

possible parameters for cmdline:

"filename.c64link" - file of project d64 -SILENT -without error messages -L0 - create d64 without Dirloader -L1 - create d64 with Dirloader V1 (option special for hoxs64) -L2 - create d64 with Dirloader V2 (option special for hoxs64) -DIRENT - files will be in DIRECTORY without loader and infoblock (18,2)

-FF - link to start file for trackmo will be on the first file in the project -LF - link to start file for trackmo will be on the last file in the project

-INC "filename" - make file with data start track and sector for (Deterministic) Loader -D64 "filename" - make d64 file to specified filename -DISKNAME "NAME OF DISK" - this will be diskname (max 16 chars) -DISKID "ID..." - this will be disk id (max 5 chars)

-inc "filename" strong recommendation typed name "TRACKS DATA.INC" cause this filename is included in 2nd procedure of Deterministic Loader

example cmd line:

"trackmolinker.exe" "LINKNEW.C64LINK" -INC "TRACKS DATA.INC" -L0 -LF -D64 "DETERMINISTICLOAD"

open project LINKNEW

, save file with info of tracks "TRACKS DATA.INC" , make d64 file named "DETERMINISTICLOAD.d64" , without Dirloader and link file in dir will be to last file

check the batch file "createsample.bat"

Theory for extended:

When you do the trackmo, you can be a bit more deterministic in this point

- You don't load some files - You're loading very good known files so you can

know BEFORE where they are placed and the load address of them

These two simple things give You better options for FLUENT load because when you use nointerleave loader you don't risk losing 0.2 sec on every one track for scanning - You can know this before on this same rule you can know BEFORE the load address this file so you don't must WAITING EXACTLY for first sector of file when You know where You put this file to ram

Just simple two things geave 35*0.2 sec for all disk faster load + average 0.1 sec for every one file without waiting on the first sector and also next one 0.2 sec on every one track where 2 files are on them this track will be scanned 2x for prior file and for the next file

the next optimize:

In Deterministic Loader You can use the option WITHOUT stop motor - for every one file don't must wait for get the speed of motor

Last optimize:

For determ loader files should be saved with interleave 4 - why 4 and why interleave?

for FLUENT loading (check deterministic loader demo) the parts of file on the track

for example when loading file which have on actual track have only 3 blocks of data You don't must wait for next sector 0.2sec cos data are placement optimize

EXTRA OPTIMIZE FOR EXTRA ORDI-NARY CASE:

Some times (? or very often?) You do not have IN THIS MOMENT enough memory to load next file but You have free rastertime and place for maybe half of file...

N	ev	NS	5
N	ev	NS	

Special option added - SPLIT FILE - You can split on the more parts this file and done partial load of this. Added also change load address of file for this case and own needs...

Simple use for Determ. Loader:

1st procedure You used always on the start call JSR PROC1 and that is all the result is on the carry flag

so JSR PROC1 BCC OK BCS DEV_NOT_PRESENT

do this in 3 bank of VIC - this is a normal situation after reset

You can put to \$BA nr of drive or procedure try do this self by check the first unit which is a present. Usually \$BA have got nr of last used drive and this should be enough

You can calling function from a jump table - below:

;A JUMP TABLE OF THIS ;PROC2 = LOAD FILE AND STOP MOTOR ;PROC2+3 = DISCONNECT LOAD-ER

;PROC2+6 = LOAD FILE WITHOUT STOP MOTOR ;PROC2+9 = TORN OFF THE MO-TOR

;PROC2+12 = SEND BYTE FROM ACC TO THE DRIVE

so simple use LOADING FILE INTO *** \$C000 *** FROM START TRACK 1 AND SECTOR 0

LDA #<LENFILE LDY #>LENFILE ; a/y lo/hi byte pointer to 5 infodata bytes JSR PROC2 ;or JSR PROC2+6 BCS *

;LOAD ERROR - DEMO CRASHED

NOW IN ACC/XREG LO/HI IS THE POINTER TO END OF DATA+1 FOR OTHER CASE LIKE EXO BACK DECRUNCH...

.BYTE

.BYTE \$01

.BYTE \$00

:---;LENFILE LENBLK_FILE0

;VECADR ;STRTTRK ;STRTSEC

check the simple demo added to project

For special options the change disk engine showed how You can send to drive own programs and run...

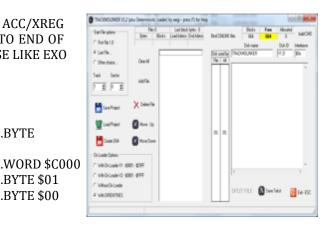
that don't should be so hard for You I guess...

IMPORTANT: Loader used one block of the ram for arriving data before PROC2 label or You can change this in source code

•_____

EOF

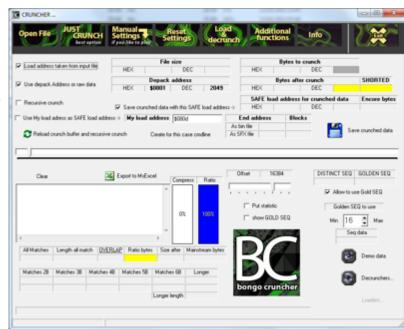
;---



Bongo cruncher RELEASED

http://csdb.dk/getinternalfile.php/113797/bongo cruncher.zip

Crunch files with the Bongo cruncher, the software has an option to set manually change the settings or you can just load a file and crunch it with the default settings at the click of a button!



REVENGE OF THE TOMATO

Yet another game released The new Dimension TND AKA Richard Bayliss! the zip file has the TAP and D64 images or you can download which ever version suits your mood by clicking on the corresponding link here in this document

GAME STORY:

It is the year 2173. Planet Earth was full of peace and hope, until one day - while everybody was fast asleep in bed, snoozin' away, dreaming of good things. Aliens hovered above the towns and cities searching for a good source for an invasion. The humble tomato. The very next day, everybody woke up to hear on the radio that an unexpected series of objects are floating above the city. Scientists looked above their telescopes noticing that it is a tomato. When saw tomatoes floating above the sky. They found it to be hilarious. Unfortunately, what they thought were hilarious, turned into horror. One of the tomatoes swooped down, and sucked a victim. The city was turned into turmoil. People panicked and they started running for their lives. Some of which were just too dumb to even enter back to their flat and office buildings.

The president called for help, and thankfully help comes at hand, by a world's famous heroic leader in the technology market, and Skyship industry ... YOU ... That's right, you are the chosen one.

PLAYING THE GAME:

Use a joystick plugged into port 2.

Your mission is to pilot your Skyship through the towns of cities, which are infested with deadly mutant tomatoes. Blast your mega double laser beams at 'em. They are the main cause for chaos. Luckily for you that's your only mission ... Or is it?

Seriously not. Your mission is to travel all the way across several towns and cities, and countryside. Not only do you have to shoot the tomatoes, but you also have to rescue the people who are stranded on top of buildings or elsewhere. Simply pick them up in the right place, but DO NOT CRASH INTO MOUNTAINS, BUILDINGS, STRUCTURES or any other background. (Light houses you will go past).

At the end of your journey, blasting through the small tomatoes. You will end up facing the final ordeal by fighting against the MEGA TOMATO. This evil guardian requires 50 shots before it gets destroyed. Those tomatoes will try their best to destroy your space craft if they get near to you - or you get near to them.

Can you save the world from complete fruity chaos, or will the Mega Tomato dominate this planet?. ... I say good luck pilot. Get blasting.

Hope you have loads of fun playing this daft blaster.

Credits :

Code Richard of Blazon, People Of Liberty, Psytronik Software, Scene World Magazine, The New Dimension

Music Richard of Blazon, People Of Liberty, Psytronik Software, Scene World Magazine, The New Dimension

Graphics Achim Richard of Blazon, People Of Liberty, Psytronik Software, Scene World Magazine, The New Dimension

Idea Richard of Blazon, People Of Liberty, Psytronik Software, Scene World Magazine, The New Dimension

Loader Martin Piper

COMMODORE FREE

Its actually a sideways shoot-em up, but the "aliens" are for some reason killer tomatoes, its a fast game and with some great music (although something more moody would have been more suitable for this release) so shoot the tomatoes and rescue people stranded on the top of buildings its a decent enough game and No its not a SEUCK this time

Download :

http://csdb.dk/getinternalfile.php/112051/Revenge of the Tomato.d64

http://csdb .dk/getinte rnalfile.ph p/112052 /Revenge of the Tomato TAPE.tap

http://csdb .dk/getinte rnalfile.ph p/112050 /Revenge of the To mato.zip





Hoxs64 v1.0.8.1 RELEASED

A commodore 64 emulator created by David Horrocks receives yet another update; and is available in various formats to meet the requirements of your machine

The Last 2 updates to the software include

1 January 2013 v1.0.8.1

1) Added the EasyFlash 1MB cartridge. A simplified emulation of the AMD Am29F040 EPROM permits writing and passes EasyProg v1.6.3 tests.

2) Fixed freeze and soft reset to spread randomly through the frame to improve the chance of a successful freeze.

30 December 2012 v1.0.8.0

1) New cartridge emulation with freeze function. Peter Schepers CRT format is supported.

The following cartridge emulations are supported.

Action Replay v[6 - 2] Final Cartridge III (v3 only) Retro Replay 64K RAM Magic Desk Ocean 1 Fun Play Super Games System 3 Dinamic Zaxxon Simon's Basic Normal Cartridge

The CRT reader uses the in file reported chip bank numbers and not the order they appear in the file.

2) Fixed misreported raster position in the debugger when starting a new frame.

Hoxs64 V1.0.7.2 (c) 2001 David Horrocks Hoxs64 is an attempt to accurately emulate the Commodore 64 computer.

Features

-A cycle based CPU, VIC, CIA and SID. -All possible screen effects should work. -Support for .TAP, .PRG, P00, D64 files. -Disassembler

Host PC Requirements

-Core 2 Duo 1.5Ghz or Athlon 2Ghz or Pentium4 3Ghz. -1GB RAM.

-DirectX 9 (October 2006+)

-64Mb Graphics Card with good hardware capabilities. -Windows 7 Windows XP Windows 2000

How to use Hoxs64

Toggle fullscreen mode -> {ALT ENTER}

The keys on the PC keyboard map to keys on the Hoxs64. The less obvious keys are as follows.

C64 KEY ->	PC KEY
Hard reset ->	F12

Soft reset -> F11 Restore -> {Page Up} Run/Stop -> Tab Clr/Home -> Home \ or {CAPS LOCK} Commodore Key -> Colon -> @-> * -> Arrow up -> {Num +} + ->

Full screen mode can be toggled on or off with the [Alt Enter] key combination. You need to be in windowed mode to access the menu.

TIP:

Users with slow computers can improve performance by selecting audio downsample and disabling the 1541 drive when drive emulation is not required. These options accessed in the emulation settings menu.

Loading a D64 (Disk drive) game.

1) Press F12 to reset Hoxs64.

2) From the menu select Disk / Insert and browse and select a .D64 file.

It has been noticed that some loaders use the screen area as a temporary work space. Some of these loader only work if you type the LOAD and RUN commands in a space near the top of the screen. Some games like "Frankie goes to Hollywood" do not like to have a disk drive connected to the C64. The disk drive emulation can be disabled from the settings menu.

Loading a .TAP game.

1) Press F12 to reset Hoxs64.

2) Wait for the black boot screen to go away.

3) From the menu select Tape / Insert and browse and select a

.TAP file.

4) Hold Shift and press Tab on the PC keyboard, which will send a shift - [run/stop] to Hoxs64.

5) From the menu select Tape / Play.

6) Wait for game to load.

Loading a .PRG or .P00 game image.

1) Press F12 to reset Hoxs64.

2) Wait for the black boot screen to go away. (IMPORTANT!!!!)

3) From the menu select Tape / Load image and browse and select a .PRG or P00 file.

4) Type RUN <RETURN> on the keyboard.

5) Wait for game to start.

Download :

http://csdb.dk/getinternalfile.php/112048/hoxs64_x86_1_0_8_1.zip

http://csdb.dk/getinternalfile.php/112047/hoxs64_9x2k_1_0_8_1.zip

http://csdb.dk/getinternalfile.php/112049/hoxs64 x64 1 0 8 1.zip

Commodore C64 Back to the Future!

Connect to TV and Play!

- 2 MByte FLASH
- 16 MByte SDRAM
- S-Video out
- Stereo Audio out
- PS-2 keyboard and mouse
- Micro SD card
- 2 Joystick ports





more than 100 C64 games!



Online Order: More Information:

www.mcc-home.com

www.arcaderetrogaming.com



BLOK COPY - PETSCII EDITION

Notes about the program By TMR

The mission objective for **Blok Copy** is simple; the play field contains seven distinct designs of tile arranged into columns of five and, at the start of each level, those tiles are shuffled around; the operator must then reorganise those tiles to resemble their starting order to unlock the stage and progress to the next until all ten levels have been re-synchronised. The controls are W for up, X for down, A for left and D for right, using these controls alone move the cursors at the edge of the play field to select a row and column and holding down the right hand shift key at the same time will instead cause the selected row or column to move.

This PETSCII version of **Blok Copy** came about by accident; the first step to building the <u>C64DTV2 version</u> was taking the <u>PET code</u> and converting it to the C64 - during that process, T.M.R pushed in a previously unused tune by Skywave and this is the result. This probably seems a somewhat redundant release since the <u>C64 version</u> has the hidden PETSCII mode as well, but it seemed a shame to leave it just festering in a work directory when a couple of the play testers felt it should be released.

SHEEP VS. FOX

Yet another SEUCK release, but with rather cute graphics; and with a download available as a zip file containing the TAPE and D64 images of the game

Guide your sheep through the farm avoiding various hazards, and collect fellow lost sheep along the way you throw sausages to scare the various creatures off beware of the foox who will steal you fellow sheep!

Credits :

- Code Chris Yates
 - Jon Wells

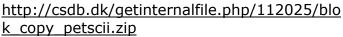
Richard of Blazon, People Of Liberty, Psytronik Software, Scene World Magazine, The New Dimension Music Richard of Blazon, People Of Liberty, Psytronik Software, Scene World Magazine, The New Dimension

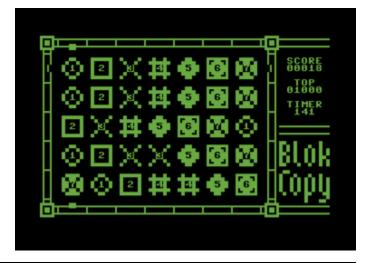
- Graphics.... Alf Yngve
- Design Alf Yngve
- Idea Alf Yngve
- Linking Richard of Blazon, People Of Liberty, Psytronik
- Software, Scene World Magazine, The New Dimension
- Loader Martin Piper

Credits :

Code The Magic Roundabout of Cosine, Nostalgia Music Skywave of Cosine, Sonix Systems Graphics Bizzmo of Cosine he Magic Roundabout of Cosine, Nostalgia

DOWNLOAD





Download :

http://csdb.dk/getinternalfile.php/111894/Sheep_VS_Fox.zip



RETRO ASYLUM PODCAST: TOP TEN COMMODORE 64 GAMES

The web page Retro Asylum made a podcast about games for the Commodore C64. Foggy tells about his personal top 10 of C64 games from the year 1983

http://retroasylum.com/category/all-posts/



COMMODORE PLUS 4 HIRES PICTURES

Title:Hires Color 7Category:Demo/Picture ShowRelease Date:2013-02-12Language:EnglishSize:64KDevice Req.:Disk only (2 sides)Machine:PAL OnlyCode Type:Machine codeDistribution:FreewareReleased by:Unlimited (ULTD)Created by:L, Erich (Erich)

Erich/Unlimited recently released a 2 new disks set of picture for the Commodore Plus4 named Hires Color 7. On the disks are 32 images in hi-res graphics mode made with the Magica program

http://plus4world.powweb.com/software/Hires_Color_7

FLUFFY AMIGA BOING BALL AVAILABLE

Every official AmigaOS Plush Boingball is ca 15cm in diameter and exclusively crafted by hand by a famous German plush article manufacturer. An enclosed certificate proves this and makes each plush Boingball absolutely unique.

The exclusive production in Germany ensures that the washable AmigaOS Plush Boingballs are free of any toxins and thus toddler-safe without limitation.

Whether as decorative detail on the desk or as cuddly toy for every budding Amigan, the official AmigaOS Plush Boingball is qualified for every age and should not be missing in any household.

Facts:

- Diameter: ca. 15 cm
- Made in Germany
- Handmade

http://www.amigashop.net/product info.php?products id=581



VideoClipper v1.1 FORM THE AMIGA

http://www.os4depot.net/?function=showfile&file=video/e dit/videoclipper.lha

Description: Cut and/or join multiple format video files.

Download: videoclipper.lha (*TIPS: Use the right click menu if your browser takes you back here all the time*) Size: 854kb Version: 1.1 Date: 31 Jan 13 Author: Kevin Taddeucci Submitter: ktadd Homepage:

http://home.comcast.net/~ktadd/favorites/Videos_Hotlist.html

Requirements: AmigaOS 4.x, mencoder, mplayer Category: video/edit Replaces: video/edit/videoclipper.lha License: Freeware Distribute: yes Min OS Version: 4.0 FileID: 7675

VideoClipper v1.1 adds several new feature including the ability to add a subtitle and/or audio file to the joined videos. In addition, it now support automatically reading and entering the Start and End times directly from MPlayer (via ARexx) with a click of a button or press of a key. Many other features bug fixes and user request have been implemented. See change list below for full details.

STEFAN EGGERS NEW PROJECT C64 - EDITION 30


Stefan Egger has started a new project. Stefan wants to produce a limited edition (30 units in all) of a transparent Commodore 64 case. The project named "Edition 30" is based on the original version of the C64 case; fondly known as the (breadbox). You will be able to transplant the motherboard, and keyboard and logos from a donor machine into the Edition 30. For more information visit the Computer Collection Vienna web page

<u>http://scacom.bplaced.net/Collection/pedition30en.php</u> (website is in German) VideoClipper is a Author for cutting and optionally joining various format video files while converting the files to a common format During conversion several adjustments (Video Effects) can be made to the individual files. These effects include adjusting brightness, contrast, gamma. Additional effects include applying sharpness or blurring along with adjusting the speed (fast/slow motion) and rotation. You can also add a subtitle and audio file to the joined video.

VideoClipper uses mencoder to cut/join, convert and apply effects to the video files. In addition it uses mplayer or MUIMplayer to preview cuts and changes as well as view the results. These programs can be found at www.OS4Depot.net and must be installed for VideoClipper to work

VideoClipper v0.9.8 BETA (DO NOT DIST	
reject	Hints
Lead/Save Y	
Clip Editor Video Effects	Video/Audio Settings
Pre-defined Setting	
Profile DRAFT - Low quality fast encod	ing. (Indended for preview while editing.)
Video Settings	
Codec C mpeg2video	Bitrate (kbps) C 225
Frame Rate (fps) 🕑 30	Size (WH) C 320:240
Audio Settings	
Codec C mp2	Bitrate (kbps) C 64
Codec C mp2 Sample Freq (Hz) C 22050 Enter additional options. (See mencoder	
Sample Freq (Hz) C 22050	
Sample Freq (Hz) 22050 Enter additional options. (See mencoder Adeo Player Controls. OSD <<< << << < Play Slower Play Fatter He Settings	documentation.)
Sample Freq (Hz) () 22050 Enter additional options (See mencoder Adeo Player Controls OSD <<< << < < Play Slower Play Faster	documentation.)
Sample Freq (Hz) 22050 Enter additional options. (See mencoder OSD <<<	documentation.)
Sample Freq (Hz) 22050 Enter additional options. (See mencoder OSD <<<	documentation)

Edition 30



computer collection vienna

STREET BATTLE RELEASED FOR THE UNEXPANDED VIC

Name: Street Battle Author: Ghislain Released: January 27, 2013 (originally made in 1993) Requirements: Unexpanded VIC-20 + Disk Drive. Description: A simple street fighting game.

Comments from the Author

I must have made dozens of ASCII fighting games on the VIC-20 back in the day. So I made one that was somewhat complete with actual graphics, but I never properly finished it until now. To play, you use the function keys to perform jump, punch, kick and dodge against various enemies.

https://sites.google.com/site/gdbsite5000/main/stre etbattle.d64?attredirects=0&d=1

FOREST GLIDER RELEASED FOR THE UNEXPANDED VIC

Name: Forest Glider

Author: Jeffrey Daniels

Released: January 25, 2013 (based on an original program circa 1989)

Requirements: Unexpanded VIC-20 (joystick optional) **Description:** Steer a glider. Avoid trees. Collect Bonuses. Achieve high scores.

While most people would instantly dismiss anything written in basic Jeffrey Daniels doesn't seem to listen to peoples comments, and why should he because with some ingenuity and lateral thinking Basic can still be used to create entertaining games, the problem of course is the games tend to be slow, but not here as the plain zipps over the screen at some pace in fact I almost think it goes to fast!

True the game looks spares apart from some trees; and you will find it quite monotonous as you repeat the same thing over and over, but its a fun release and it is what it is.

Comments from the Author Game Play:

DIGITAL TALK ISSUE 96 RELEASED

Another issue of the disk magazine Digital talk has been released

Credits :

Music Hermit of Samar Productions, SIDrip Alliance, Singular Lyon MAC Response of Darklite, Hoaxers SLD Graphics Nyquist of Digital Talk Disk Cover Telespielator of INFERIOR Software International-Text 8R0TK4\$T3N of Crypt, Digital Talk C-Man of Digital Talk

Evil Joe of C64 Club Berlin, Digital Talk Klinge of Digital Talk

Logiker of Digital Talk Mugg of Digital Talk Nyquist of Digital Talk Paul Bearer Trixter of Digital Talk, Protovision

Linking Nyquist of Digital Talk



Use the joystick or keyboard (both cursor keys) to steer a glider left and right as speed increases with each screen. Avoid trees, collect random bonuses and "slow down" icons.

High scores are stored in memory. They will remain even when the program is stopped. To delete high scores, press Shift D at the title screen.

Download: http://sleepingelephant.com/denial/games/forestglider.zip



Download :

http://board.nemesiz.tk/index.php?page=DownloadDBFile Download&dataID=357

http://csdb.dk/getinternalfile.php/111895/dt096.zip



Olympic Dash RELEASED FOR THE VIC

Name: Olympic Dash Author: Ghislain Released: January 13, 2013 (originally programmed in 1996)

Requirements: Unexpanded VIC-20 + Joystick + Disk Drive. **Description**: A proof-of-concept for a track and field action game. The 100 meter dash was the only event that has been programmed so far.

Well it needs some work to turn the program into a full Olympic release! But as it stands and calling it Dash and bearing in mind this is running on an unexpanded machine then we have the good basis for a program, I would of course like to see more events, and the running control is quite original, I also think the graphics need a little work as when the runner is in the ready position he seems to stretch out longer than when in the actual running stance, Still lets hope the author continues with his work to produce a full Olympic event! If you look at the coming soon it does make you want for more! In the Dash you control the player with a joystick and basically move it in the direction the arrow at the top of the screen points to!

Comments from the Author

As I continue to resurrect my lost VIC-20 games, I bring you "Olympic Dash". I had made an ASCII 100 meter dash and javelin throw event-based game back in 1988 and me and my friends spent many an afternoon mashing the joysticks trying to beat each other's records. In 1996, I had made several graphics for a multi-event track and field game (in the

VIC GAME DONT BLOW IT RELEASED

Name: Don't Blow It Author: vicist Released: January 7, 2013 Requirements: Unexpanded VIC-20 Description: You have 1 minute to defuse the bomb by joining the wires (!) to the lights.

Not much to write here and the game itself is quite explanatory, I have played similar games, here you use the keys

- Q up
- Z Down
- B left
- M Right

With the intention of defusing a bomb (ohhh sounds scary) by connecting the wires (thick red lines) to form a connection with the green lights, of course this wouldn't be any good unless you had a countdown timer and a bomb that explodes

The game is available in both NTSC and Pal formats and is downloadable as a PRG file from the weblink shown below the game is also available with joystick control and as a Machine code program, which does speed things up and make same vein as Epyx's "Summer Games" and Konami's "Track and Field"), but I had only ever programmed the 100 meter dash event and putting it aside so I could finish programming it at a future date.

So instead of pondering and mulling over for another 17 years to finish the other events, I decided to make a splash screen, instructions menu and mock screen shots of the unfinished events packaged around the 100 meter event-just to finally put it out now. Despite it being a single-event game, it is still playable. Just use your imagination as to how the other events that I wanted to program would be like.

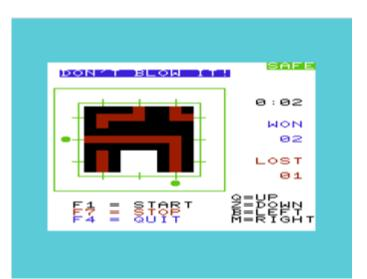
https://sites.google.com/site/gdbsite5000/main/oly mpicdash.d64?attredirects=0&d=1



the game more enjoyable. Sounds are limited to blips and a clangy explosion as the bomb goes off, also talking about explosions as the bomb goes off the screen shakes. Ouch

Download:

http://homepage.ntlworld.com/kevinpotts/vic.html



AMIGA FOREVER AND COMMODORE 64 FOREVER

Amiga Forever

http://www.amigaforever.com http://www.facebook.com/AmigaForever

C64 Forever

http://www.c64forever.com http://www.facebook.com/C64Forever

RetroPlatform Project http://www.retroplatform.com



magiTOOL RELEASED FOR THE VIC

Name: magiTOOL Author: Ghislain Released: February 3, 2013 Requirements: Unexpanded VIC-20 + Disk Drive. Description: Self-made toolkit that I used back in the day with my VIC-20 projects.

COMMENTS FROM THE AUTHOR

In the pre-internet days, I didn't have any VIC-20 tools like an ML monitor, graphics or sound editor. So I made my own. These were made between 1990-1996 and I put them all together under a single package:

magiPROG: Machine language assembler that uses decimal numbers.
magiCHAR: Build 8x8 custom characters
magiDRAW: 64x96 multicolour image editor
magiSONG: Play and record music with a piano keyboard. 7
voice combinations and 3 scales are supported.

DIESEL DUEL RELEASED

Credits :

Code Sos Graphics.... Sos Idea Sos

Download :

http://csdb.dk/getinternalfile.php/113199/diesel-Sos.zip


This can certainly be entered for the most bizarre game competition, and would probably make it into the top 5 without any issues! The game itself (and this is my personal findings) appears to be a 2 player only game where you try to destroy your opponent using the joystick to control; what some could say is a mouse or a bird type thing? If anyone actually understands how you score, or how the actual game is played I would be interested, as it is its very unusual with very striking graphics/visuals, no instructions are included and I wasn't 100% sure on what I was actually doing.

DICKINSON ON THE C128, GEOS, ALTMAN, AND THE SX-64

-----Original Message-----From: Robert Bernado Sent: 06 February 2013 18:20 To: www.commodorefree.com Subject: Dickinson on the C128, GEOS, Altman, and the SX-64

Trevor Dickinson, CEO of A-EON Technology Ltd. (creator of the AmigaOne X1000), has posted his latest blog at

In the Feb. 5 blog he describes at length his experience with the Commodore 128 and GEOS. In the Jan. 22 blog he talks





about the death of Barry Altman, CEO of CommodoreUSA, and about the international SX-64 day which was held in January. <u>http://blog.a-eon.biz/blog/</u>



SUECK GAME RETRON PHASE ON RELEASED FOR THE C64

Released as a Zip file containing both the D64 and TAP images; this is yet another SEUCK game, I do like the naive intro splash screen though; it would look very cool on the wall in my man cave.



Richard brings more sonically delightful sounds; with the music pumping out on the main screen, and from here the game tells you it's actually a SEUCK game with enhancements it not hard to see that. Not in the least phased by these comments I press on and see what the games like. The music sounds good

Its as decent enough game, you move your ship left right forward and back and can fire forward and also out the side while moving to the corresponding direction, it does get tricky as you can only fly in a certain area, that's over the sections with the square grids touching the sides of anything else is instant death.

TAPCLEAN FRONT END

Luigi Di Fraia released a new version of TAPClean Front End. TAP-Clean Front End is a graphical environment for analysing the contents of tape images. Changes in this version: Enabled "TES tape" to recognize "Catalypse". Added support for "Rainbow Islands" loader. The program is available for OSX, Linux, Solaris, DOS and Windows. **Description**

TAPClean is a Commodore tape preservation / restoration tool. It will check, repair, and remaster Commodore 64 and VIC 20 TAP or DC2N DMP files (tape images).

•Detects and retrieves information about TAP and DC2N DMP file contents

•Tests and reports on the integrity and condition of the files

Performs structural corrections and optimizations

•Develops a library of all detected files as their binary equivalents and allows content exporting

•Allows conversion to audio format (.AU or .WAV) so TAPs may be played out and recorded back to cassette tape

http://sourceforge.net/projects/tapclean/

numerous things fly towards you however they can be quite easy to outwit if you remember the flight patters, although that not the say the game is in anyway easy to master, enough goes on to warrant this as quite a good game none the less is take from it being a SEUCK construction, albeit with some coding enhancements.

Credits :

 Code

 Chris Yates

 Richard of Blazon, People Of Liberty, Psytronik Software, Scene World Magazine, The New Dimension

 Music

 Richard of Blazon, People Of Liberty, Psytronik Software, Scene World Magazine, The New Dimension

 Graphics....
 Arcadestation

 Design

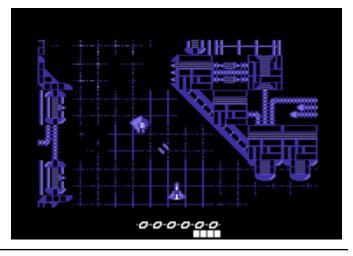
Idea. ... Arcadestation

Linking Richard of Blazon, People Of Liberty, Psytronik Software, Scene World Magazine, The New Dimension

Loader Martin Piper

Download :

http://csdb.dk/getinternalfile.php/111874/Retron_Phase_One.zip



Command Prov

APClean 0.29 - (C) 2006-2013 TC Team [Built on Jan 15 2013 by ldf] ased on Final TAP 2.76 Console - (C) 2001-2006 Subchrist Software

age:

apclean [[option][parameter]]... xample: tapclean -o giana_sisters.tap -tol 12

options	
-t [tap] -b [dir] -au [tap] -au [tap] -rs0 [tap] -ct0 [tap] -ct1 [tap]	Test TAP. Optimize TAP. Batch test, Convert TAP to Sun AU audio file (44kHz). Convert TAP to Microsoft WAV audio file (44kHz). Convert TAP to version & format. Convert TAP to version & format.
-16 -20 -64 -64 -66 -60 -60 -60 -60 -60 -60 -60 -75 -10 -10 -75 -10 -10 -10 -10 -10 -10 -10 -10 -10 -10	Force Commodore 16 tape. Force Commodore 16 20 tape. Force Commodore 64 tape (default). Raise cleaning threaold. Allows detected files to overlap. Scan only for (loader). Report Cyberload FS bad checksums of \$04. Create PRG files. Extract Visiload loader patch files. Pulse stats are per file. Make batch scan include subdirectories. List of supported scanners and options used by -no(loader) Oont add a pause to the file end after clean. C64 ROM scanner will not expect EOF markers. Digable scanning for only the 1st 10'd loader. PAL tising. PAL tising (default). Connect neishbouring PRO's into a single file. Make audio converter use sine waves. Use skewed pulse adapting bit reader; Set pulsewidth read tolerance, default = 10.

S-Blox V1.0 RELEASED

Yet another Tetris clone, and while it may not be the best I have played; it's far from the worst! The music may drive you nuts; but you can turn it off, although doing so means you are playing without any sounds and the game itself doesn't produce any noise apart from music, that's now turned off!

Also the white screen with background of the same colour will make your eyes go wonky after some time playing the game. The release is a CRT file or cartridge file, not sure why a PRG or even D64 wasn't in the archive as well; as to most users this would be the preferable method of transferring the game to their commodore machine. Also included with the release was a link to a VBS file, although I couldn't get this to run on my PC.

Here is the information out of the games accompanying text file.

Introduction

S-Blox is a clone of the old standard, Tetris. As such, the object of the game is to complete rows of 10 consecutive blocks. Blocks are delivered in one of seven shapes. Each shape is made up of individual blocks. When a shape is placed into the last row which allows it to move, the row is checked for completeness and if it is complete, the player is rewarded with points. Scoring

The shapes available in S-Blox range in size that allow anywhere from one to four lines to be completed at a time. Each time you drop a shape onto the stack of blocks, the entire stack is evaluated for completed lines. Here is the scoring possibilities:

Кеу	Action	Joystick
A or LEFT	Move Left	Left
S or RIGHT	Move Right	Right
D or UP	Turn Shape	Fire
F or DOWN	Drop Shape	Down

Additionally, the following keys can control the gaming environment:

Key	Action
F3	Slow Tune
F5	Fast Tune
F7	Quit Current Game
STOP	Pause The Game

Download:

http://csdb.dk/getinternalfile.php/112311/S-Blox V1.0.zip

http://csdb.dk/getinternalfile.php/112364/sblox.vbs

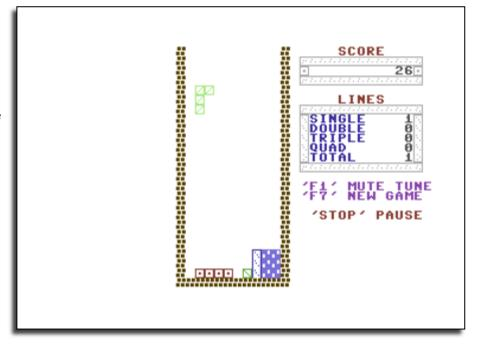
http://csdb.dk/getinternalfile.php/112737/S-Blox.sid

Credits :

Code King Durin of Avatar

Music NecroPolo of Ancients Pledge Inc., Avatar, Level 64, SIDrip Alliance

Graphics.... Grass of Avatar, Cyber Dreams Inc., LethargyKing Durin of Avatar Warlock of Arkanix Labs, Armageddon, Retro64



 Number Lines
 Score Given

 1
 20

 2
 50

 3
 200

 4
 800

Playing the Game

To play the game, you can use either the joystick, cursor keys or A S D F keys to control the shape as follows:



RGCD NEWSLETTER FEBRUARY 2013

Wow - it has been over three months since I sent out one of these newsletters! Well, there's a lot for me to write about here - new releases, upcoming projects and even some freebies too... so join me in grabbing a coffee and lets have a catch-up :)

Sub Hunter Available! (C64)



RGCD and Psytronik Software present another collaboration project - an oldie-but-goldie from 2008, Sub Hunter is finally given an update and a long-awaited official cartridge conversion.

If you've followed the C64 scene for the last few years then the chances are that you have already played this great little game (and if not, well, you are in for some good times ahead, as highlighted in our own review). Sub Hunter is one of the few homebrew titles that has really stood the test of time well, with its varied level-to-level game design always keeping the player on their toes.

This PAL/NTSC compatible cartridge version of the game features the intro sequence, instructions and main game all included within a GS-friendly joystick controlled menu system designed by Enthusi (Dr. Martin Wendt). Some minor bugs were fixed (raster splits improved), but otherwise it is the same as the previous version without the minor hassles associated with using disk or tape media.

Sub Hunter is available in two packaging types, a standard card carton and a more expensive 'deluxe version' that comes in a plastic case (a Universal Game Case with a specially cut foam insert to hold the cartridge). The standard

version is priced at £25 inclusive of UK/Europe shipping, and £26 for the rest of the world, whereas the deluxe version costs £30 (UK/Europe) and £32 (rest of world).

The game itself comes in a transparent blue cartridge shell internally illuminated by a flashing LED, complete with a printed manual and a vinyl RGCD sticker.

Please note that Pystronik Software are also selling the game as a download, on tape, and budget or premium disk for $\pounds 1.99/\pounds 3.99/\pounds 4.99/\pounds 9.99$ respectively (plus shipping). The game is also available (legally) for free download over at the Commodore Scene Database (CSDB).

So what are you waiting for? Grab your copy from our shop page today!

Kobayashi Maru: Final Available! (Atari Jaguar CD)



"Xu's United Nations Tetrad are under simultaneous attack from The Ebil Alliance. All that stands between TEA and the XUNTS is you and your warpships. You are the only officer capable of piloting these ships and are therefore the last hope of all XUNT-kind..."

Kobayashi Maru: Final is the first of several proposed Atari Jaguar releases from Reboot to be published in physical format by RGCD. Following our glowing review of an earlier build back in 2011, this version has been further updated and fine-tuned following player feedback for commercial release. Use your rotary controller (adjustable to allow for sensitivity of your particular spinner) or regular Jaguar pad to steer your warpship in this arcade space shooter, battling countless drones and huge boss craft in ever-tougher waves of attack. Featuring subtle use of the Jaguar's RMW graphics capabilities, background graphics blend together



as you tear around in the upper atmosphere over four worlds.

Kobayashi Maru: Final runs at 50/60 FPS (NTSC/PAL) written utilising a version of the new Raptor Engine by Reboot and it can be played with either a rotary controller (such as Chaos Reins, Tyrant or Jonathan Ascough pad) or a regular Jaguar joypad. This retail version features updated graphics, new sound effects, webscores and of course supports Memory Track game saves. The physical copy comes cellophane wrapped in a standard DVD box with full colour printed inlay on a full face printed, glass-mastered CD, direct from the factory (100% professionally produced in the UK). It requires no additional hardware to run other than the Jaguar CD console itself.

Priced at £24 inclusive of UK/Europe shipping, and £25 for the rest of the world, Kobayashi Maru: Final is available to buy from our shop page now!

Spike/MineStorm Available! (C64)



Following on from last year's authorised cartridge release of Fortress of Narzod, this compilation of frantic shooter MineStorm and oddball platformer Spike complete Peiselulli's acclaimed 'Vectrex Trilogy'. Originally developed exclusively for the Vectrex console, through negotiating with Jay Smith of Smith Engineering/Western Technologies (via his son Spencer) RGCD and TRSI are proud to present the official C64 conversions of two undisputed retro classics. Featuring PAL/NTSC compatibility and save-disk support to keep a record of those high scores, Spike and MineStorm require no keyboard input and are designed to work on the C64GS as well as regular commodore computers. More information can be found on the games over on the project page.

Spike/MineStorm is available in two packaging types, a standard card carton and a 'deluxe version' that comes in a plastic case (a Universal Game Case with a specially cut foam insert to hold the cartridge). The game itself comes in a dove grey cartridge shell, complete with a printed manual and a vinyl RGCD sticker.

The standard version is priced at £25 inclusive of UK/Europe shipping, and £26 for the rest of the world, whereas the deluxe version costs £30 (UK/Europe) and £32 (rest of world).

Assembloids Available! (C64)

<image><image>

Initially entered in the 2012 16KB Cartridge Development Competition (where it secured 2nd place), Assembloids has been further refined and enhanced for this final retail version. Based on Photon Storm's excellent Quartet game, Assembloids is a frantic reflex-based puzzle game in which you must assemble faces from four different sets as quickly as possible against an increasingly tight time limit.

Featuring open border design, high-score codes so you can keep a record of your achievements and full (comparable speed) PAL/NTSC compatibility, Assembloids requires no keyboard input and is designed to work on the C64GS as well as regular commodore computers. Read more about the game on the Assembloids project page here.

This retail cartridge version of Assembloids is available in two packaging types, a standard card carton and a 'deluxe version' that comes in a plastic case (a Universal Game Case with a specially cut foam insert to hold the cartridge). The game itself comes in a lime green cartridge shell, complete with a printed manual, two code sheets for recording your scores and a vinyl Assembloids sticker.



The standard RGCD cartridge version of Assembloids is priced at £20 inclusive of UK/Europe shipping, and £21 for the rest of the world, whereas the deluxe version costs £35 (UK/Europe) and £27 (rest of world). The Psytronik cassette version costs £3.99 (plus shipping).

Note that the RGCD competition version of game is available for free download over at the Commodore Scene Database (CSDB) or directly from the game page

Soulless, Get 'Em DX and Space Lords are FREE!




Regular readers of our blog may recall from a recent post that I casually explained away some of the inactivity here due to my PC dying last month. Well one of the direct results of this mishap is that I completely failed to announce that the retail versions of C64 hits Soulless, Space Lords and Get 'Em DX are now all available for free download! (This was originally planned for Christmas 2012, so I guess a belated seasons greetings are in order from RGCD, Psytronik Software and p1x3l.net).

You can grab the games from CSDB using the links above, or Get 'Em DX direct from our own game page and Space Lords via p1x3l.net, and they all come complete with instructions and are available in multiple formats (where possible). If you don't have a real Commodore 64 computer handy to play them on, we recommend the VICE emulator (which has recently been upgraded to version 2.4, don't you know).

Of course, if you want physical copies of the games for your collections (and who wouldn't?) then they are all still available to buy on cartridge from us here, and disk and tape users can buy Get 'Em DX and Soulless from Psytronik Software.

Secret Game Hidden on the Sub Hunter Cartridge! *Did you know* that here at RGCD we like to occasionally include little hidden extras on our game cartridges? Well, here's another newsletter exclusive - try holding down the Commodore (C=) key whilst hitting your joystick fire button on the Sub Hunter cartridge menu to load up a secret copy of Richard Bayliss' tape loader game 'Happy Blocks'.

There will be more little surprises hidden on future cartridges - see if you can find them before they're announced! :)



Calling All Bloggers/Reviewers!

So, you've got a blog, YouTube channel, or maybe write for a magazine? Would you like us to mail you FREE review copies of our game cartridges prior to release? You would? Well, it just so happens that we are currently looking to expand the number of 'press' cartridges we send out, so if you'd like to get involved **drop us a line** introducing yourself, your site/channel/mag and give an indication of your current readership. Obviously we can't give cartridges away to everyone, but we will take every request into careful consideration.

Forthcoming Releases!

Finally, you might be interested to hear about these forthcoming releases from RGCD:

Nanako / Sir Ababol (64KB C64 Cartridge / Psytronik Tape/Disk/Download) (TBA) Guns 'n' Ghosts (64KB C64 Cartridge / Psytronik Tape/Disk/Download) (TBA) Woolly Jumper / Sheepoid DX (64KB C64 Cartridge / Psytronik Tape/Disk/Download) (TBA) You Have To Win The Game (64KB C64 Cartridge) (TBA) Super Bread Box (64KB C64 Cartridge) (TBA)

More game release dates will be confirmed soon!

Thanks for reading! James Monkman / Heavy Stylus

NEWS IndieGO!: A proper open Video Game Console

A truly open retro, indie and NexGen- Video Game Console. Play all your favourite games from past, present and future on a single device.

Time for a true revolution of gaming - INDIEGO Roots of Gaming

The INDIEGO! is a retro, indie and NexGen Video Game Console. Why rebuy your old retro games all the time...? Play your originals on the INDIEGO!

Based on our experiences we made with our work around AROS and the creation of AEROS (www.aeros-os.org). We provide you a single device which can run your existing Amiga (CD32), AROS, DOS, Windows and Linux games. But not only limited to those.

Just insert for example a CD32 CD and the INDIEGO! will check the disc, recognize the game and offer you to run it. Same for DOS, Windows and Linux and other console games.

Due to the open character and the support for Homebrew everyone is invited to add more support for more platforms and games.

To offer also NexGen and all the excellent Indie games available, the INDIEGO comes with a STEAM, a desura and a INDI-EGO store client.

http://www.indiegogo.com/projects/indiego-aproper-open-video-game-console?c=home

Our status, specs and how we plan to sell the INDIEGO!

The work on the INDIEGO! started a long time ago.. in the meanwhile we had 2 prototype systems.

The first one was a dual 1GHZ APU, the second one is dual 1.6GHZ APU and right now we plan the following for the final system:

- 4x 3.6GHZ APU
- AMD HD GPU
- 4 GB RAM
- AMD HD GPU
- DVD-RW
- 250GB 2.5" HD
- 6x USB 2.0
- SDHC-Slot
- HDMI
- 7.1 HD Audio

All this is planned to be released for SUB 349€ in case the funding fails.. Starting from 100 preorders we can manage to

offer it for $329 \notin$ and if this fundraising will be successful we can go sub $300 \notin$. 299,90 \notin to be honest.

But since design, packaging and development time costs we need your help to achieve this goal.

We also would like to get some initial funding for PR and early game development.

The first beta machines will be shipped end of march. Official release is planned for the 2nd half of 2013. First devkits can be shipped starting from end of march, followed by beta devices. The DEV-systems will be shipped with express shipment within Europe.

The INDIEGO! reference system will be produced and shipped buy us.

System seller can obtain a license to build their own INDI-EGO consoles. Basically what has be done for the 3DO in the past. Feel free to ask about details





NEWS

Cinemaware is Back on AmigaOS!



Notes from the website

Cinemaware in cooperation with Hyperion Entertainment are proud to announce the re-distribution of its classic Amiga 68K Cinemaware titles. Through the magic of emulation and genuine Amiga ROMs, you can once again play titles such as Defender of the Crown® on PowerPC-based Amiga-OS systems with a simple double click of the mouse. Everything you need to run these classic Cinemaware games is already included in AmigaOS 4.1. There is even an option for using an original joystick via the Catweasel joystick driver for a truly nostalgic experience.

All registered AmigaOS owners now have access to these Cinemaware games at <u>www.hyperion-entertainment.biz</u> in the downloads section. Customers can simply choose the games they are interested in and click download. Manuals are also included for a majority of the games.

AmigaOS has evolved from its humble beginnings on those original 68k systems and so has Cinemaware. Cinemaware not only has a brand new web site at <u>www.cinemaware.com</u>, but Cinemaware titles are also available for iOS such as Defender of the Crown® and the upcoming The King of Chicago[™]. You can expect many more classic Cinemaware titles to be available on a portable device near you soon! Also keep an eye out for Cinemaware Kickstarter projects which will reboot your favourite titles with HD graphics and new game play content!

Hyperion Entertainment is offering these games as a free bonus for all its AmigaOS customers, and is distributing these games with the full cooperation of Cinemaware. Issues may be posted at support.amigaos.net where we will do our best to help you.

:drink: :drink: :drink:

edit: Cinemaware have also announced this re-release on their website, their <u>twitter account</u>, <u>https://twitter.com/Cinemaware/status/296298</u> 050916347904 and their <u>facebook page</u>. <u>https://www.facebook.com/cinemaware/posts/4</u> 74185685952603 Always nice to see some publicity for the Amiga from outside the community!

SuperPet .D80 images

-----Original Message-----From: B. Degnan Sent: 28 January 2013 13:59 To: COMMODORE FREE Subject: SuperPet .D80 images

Hi all - I know that this is mostly a C64 list, but I have posted the SuperPet disks in 8050 format (.D80) on my site. I want to be sure the process worked, if anyone has a SuperPet and wants to test, please download from this location and test. You can use CBMxfer to build the 8050 disks, using Zoom-Floppy or whatever you have to make IEEE disks from a .D80 image.

Or try the disks with your VICE for SuperPet (is there one?).

http://www.vintagecomputer.net/commodore/superpet/

I also uploaded the demo programs I wrote in Pascal for the Vintage Computer Festival East a few years ago, should anyone want some code samples. It took me a while to figure out how to print from Pascal, there is no example in the manual. The trick is to change the default console.

(note I also have a D64 that I got from some place else in this dir, not sure what's on it).





NEWS

Amazon.com now selling Dave Haynie's Deathbed Vigil video


Now available from Amazon.com as NTSC DVD is Dave Haynie's movie about the final days at Commodore Business Machines, "The Deathbed Vigil and Other Tales of Digital Angst". Previously available from him at <u>http://www.frogpondmedia.com/dbv/index.html</u> and on Cloanto's Amiga Forever DVD, the Deathbed Vigil gives insight into scenes behind CBM. Here is a brief message from Dave --

From: Dave Haynie via Facebook

Now available on Amazon.com: The Deathbed Vigil and other tales of digital angst. This is my "home movie" about the days leading up to the Commodore bankruptcy. A "must" for any Amiga or Commodore fan :-)

http://www.amazon.com/Deathbed-Vigil-other-tales digital/dp/B00B1X898K/ref=sr_1_1?ie=UTF8&qid

A big thumbs-up, Robert Bernardo Fresno Commodore User Group <u>http://videocam.net.au/fcug</u>



C64List

C64List is a Windows command line based tool to aid in cross-development of Commodore 64 software, particularly BASIC software development. It converts and detokenizes .prg and .p00 files into .txt files so they can be edited using your text editor of choice on a Windows machine. And it also tokenizes and converts modified text files back into .prg or .p00 files that can be loaded directly into a C64 machine or simulator such as Vice.

C64List also currently has some limited support for disassembling machine language programs; we intend to add more support for this in the future.

C64List was designed and developed by Jeff Hoag http://csdb.dk/release/index.php?id=114706

Commodore USA's C64x Creator & Celebrity Barry Altman dies

Barry Altman, CEO of Commodore USA, passed away in December, but news of this was not announced until now. For the official announcement, see

http://forums.commodore.net/showthre...man-(1949-2012)

SE C:\Win	dows\system32\cmd.exe		
	C64List	(v3.83) Copyright 2012 by Jeff Hoag	
Contac Autona Loads prg	t: c64List0gnail tically deterning these file types (pry C64 fornat)	s the format to load by the file extension. 2 address bytes followed by program data	
988 txt	<pre>(same as prg, he (prg/p88 files d)</pre>	it contains filename data as well> detokenized and converted to text by C64List	
yntaxi	c64list (input)	filename> [control parameters]	
here c	ontrol parameters -ovr -profiliname] -pfoliiname] -hex[:name] -txt[:name] -txt[:name]	: include: overwrite an existing file sawe in .ppg format sawe in .ppg format sawe in an SSCII hex dung format sawe in an SSCII hex dung format sawe in an escrydiscascenbled format sawe untokesized BRSIC code in a text format sawe, same as -txt, except convert to label format	
		output additional information during conversion load a tokemizer map file load the BMSIG 4.8 tokemizer map file load the BMSIG 7.8 tokemizer map file where (made) can be normaliupper/lowerlinvert for .bex/.aim, dunp output indicated range for .bex/.aim, dunp output to increem dump the aim symbol table to screem dump the list of labels to screem	
dditio	-crunch (from to -crunch (to text -crer (to text	erting to and from text files: ext) removes unquoted space > adds spacing for readability > preserves binary cursor codes ====================================	

Truly, Robert Bernardo Fresno Commodore User Group <u>http://videocam.net.au/fcug</u>



Revival Studios NEWS

Commodore Free Not strictly just commodore but related so **Revival Studios NEWS**

[COLECOVISION / SEGA SG-1000 / MSX] - Astrododge update ! You've probably been reading about this release is the last news update. Well, I can announce the game is finished, so here is an update on the status for each platform.

MSX - This game is being shipped right now, most preorders have been emailed and their copy is under way. If you have a combinedorder with other games, I might wait a bit before contacting

Colecovision - Due to christmas-season chaos, production of the boards got a little delay (our order was cancelled without notification). However, I can tell you the boards have arrived now and the game is now being assembled. I will contact all preorders one by one with payment and shipping instructions over the next week.

Sega SG-1000 - Boards are ready to be assembled, but still need to make their way back to Europe. from the other end of the world. Like the Colecovision I will contact all preorders one by one with payment and shipping once their copy is assembled and ready to ship. So please a bit more patience.

For those that haven't preordered/registered their interest yet, now is the time to do so!

To read more about the game and see the trailer(s), please check out their webpages:

Colecovision - <u>http://www.revivalstudios.com/?page=149</u> MSX / MSX2 - <u>http://www.revivalstudios.com/?page=148</u> Sega SG-1000 - <u>http://www.revivalstudios.com/?page=147</u>



The games are still available for order. Register your order/interest now and I will add you to the shipping-list!

[IN THE NEWS - The making of Mage: The Enchanted Crystals (Videopac/Odyssey2)]


Retro Gamer magazine is running an article/interview this month in their magazine (issue 111) about the making of Mage: The Enchanted Crystals. It tells a bit about the how the game (and its sequels) were set up and shows a nice image of some of the tools I used.bYou can find a photo of this interview on my website at: http://www.revival-

studios.com/media/videopac/mage/mage makingof.jpg


Make sure to check it out!

[GAME REVIEWS - Avalanche (VIC20) & Down! (ZX81)] Avalanche (VIC20) recently got 2 reviews, both with good scores. RGCD - 4 out of 5 stars! Read the review here: http://www.rgcd.co.uk/2012/12/avalanche-vic20zx81cbmpet.html

Commodore Free, Issue 65 - 8/10. You can read the review here:



http://www.commodorefree.com/magazine/vol6/issue65.pdf *Down! for the Sinclair ZX-81* got reviewed in Retrogamer Magazine, Issue 111 and the game received **a nice 82% review score**. You can check out the review here: http://www.revivalstudios.com/media/zx81/down/down zx81 review.jpg



[COMING SOON] Here's a quick preview of what's coming up.

January:

I will focus on getting Astrododge shipped out while working on some new stuff behind the scenes.

February:

[VIDEOPAC/ODYSSEY2]: Air-Assault (February 28, 2013 at the Deurne Retro Event). More on this game next month. [COMMODORE PET]: Down! will get a release for the Commodore PET.

More news and announcements next month! Kind regards, Martijn / Revival Studios

Revival Studios - Game development for Classic systems such as the Atari , Colecovision, Commodore, MSX , Sega , Videopac/Odyssey2 , Vectrex , ZX81 and more. http://www.revival-studios.com

C64 FILE BROWSER

Alan Reed has released NAV, a C64 file browser designed for navigating the uIEC drive and other SD2IEC devices. It also works with the IDE64 (thanks to Schema) and 'real' Commodore drives. NAV lets you navigate up to five drives, reads D64/D71/D81/DNP/M2I disk images, and can be controlled by 1351 mouse, joystick, or keyboard. For more info including screen shots and D64 download, visit Alan's CommodoreServer blog at



http://tinyurl.com/aeu32db

"Alan's comments"

Browsing through directories and disks is just point and click! Drives like the uIEC that can store gigabytes of software can be tedious and frustrating to navigate. NAV lets you easily work with D64/D71/D81/DNP/M2I disk images as well as "real" Commodore disks and the IDE64. Up to five drives at a time!

UPDATE

NAV version .9.6

COMMODORE FREE

Some love it others hate it, but here is another release/update to Nav for the Commodore 64 range of machines, written in DOTbasic. Personally I love it!

http://csdb.dk/release/?id=115764&rss NAV9.6 released

News from the Blog NAV version .9.6

The Nav file browser for the C64 gets a big update! There are so many changes in this version of NAV that I thought I should create a new blog entry for it. Find it in the <u>Public Disk area here on CommodoreServer</u>, or download it directly



Some of the changes include:

More drive icons. The font has been improved, directory listings look better.

NAV now displays the number of files on the disk. Lots of bug fixes.

LOAD and RUN the CHANGES program to read the complete changelog. As before, type "@help" in NAV to get a full list of features.



You can now choose from 12 different backgrounds. I copied most of these tiles from ones used in GEOS (thanks Shad-owM).

Unfortunately, NAV still does not work with the Final Cartridge III. Sorry. It seems as though there is a way to temporarily disable the FCIII to allow it to work with NAV... but I can't figure it out... yet. Feel free to drop me a line if you think you can help. Please let me know about bugs, suggestions, etc. Be nice.

Blog here

https://www.commodoreserver.com/BlogEntryView. asp?EID=905D90F23198440EA8C31D8BB46AC87E

FLOPPY DISK TABLE

http://eu.fab.com/sale/5070/product/108455/

A must have for the real die hard retro fan although the price could put of everyone who thought they may want to buy one $\pounds 680$

More Details

Based on the 3 $\frac{1}{2}$ inch diskette design. Features a super special secret space. Handmade. Unique lasered serial number. No

-assembly required.

- -Brand Neulant van Exel Finish Hardwaxed -MaterialRolled Steel, Stainless Steel -Colour Silver, Anthracite Grey -Measurements: D 76 cm W 79 cm H 33 cm
- -Weight: 30 kg



THYX SECOND STUDIO ALBUM "BELOW THE CITY".

THYX have announced Mai 14th as the release date for their second studio album "Below The City". The album will be distributed in the USA via Metropolis

Records and in Europe via their own THYX webstore.


Pre-Order has started.

Tracklist: 01. Searching 02. The Endless Journey 03. Network of Light 04. The Street 05. Hate 06. Survival Instinct 07. Alien Love 08. Roses 09. Below the City 10. Timeless

THYX is the solo project from mind.in.a.box mastermind Stefan Poiss.

links: http://www.thyxmusic.co m/store/product.php?id_pr oduct=62 http://www.metropolismailorder.com/product.ph p?prodnum=MET+863 The pre-listening teaser of "Below The City" is online now. I hope you enjoy it. Feel free to spread the link around. http://youtu.be/aabLpoPhYZs

Pre-Order (Europe): http://thyxmusic.com/store/product.php?id_product=62 Pre-Order (USA): http://www.metropolismailorder.com/product.php?prodnum=MET+863



ANNOUNCING THE FIRST EVER VINTAGE COMPUTER FESTIVAL SOUTHEAST

The original Vintage Computer Festival was founded by Sellam Ismail and held in Pleasanton, California during October, 1997. Now, finally, the greater Atlanta area / southeast region of the US gets its very own!

ROSWELL, Georgia – February 4, 2013 – Vintage Computer Festival Southeast – a public celebration of computer history and nostalgia – will be held on Saturday & Sunday, April 20 & 21. Our mission remains the same as that very first show:

The main mission of the Vintage Computer Festival is to promote the preservation of "obsolete" computers by offering attendees a chance to experience the technologies, people and stories that embody the remarkable tale of the computer revolution.

We will educate and entertain!

- A large premier exhibit will welcome each attendee as they enter the festival - The Apple Pop-Up Museum which tells the story of how a small start-up company, founded in a garage by two young friends, became the leading consumer electronics and personal computer company in the world. The exhibit displays an exclusive collection of game-changing Apple personal computers and consumer electronic products while presenting the history of the company since its founding in 1976 to the present. An Apple I, the first disk][and controller card, original apple][, original Lisa and even a Xerox Alto are among the rare artefacts to be displayed, plus much, much more.

Within the 6,000 square feet of display space that this premier exhibit occupies will be the following rooms: Pre-Apple Room, Apple I Room, apple][Room, Turmoil Years Room, No Founders Left Room, Jobs' Come Back Room, Ive's Colours Room, iPod / iPhone / iPad Room, The Timeline Lounge and Apple's Present to the Future Room.

- Dozens of exhibitors will be present from all over the region, plus many from other parts of the country. A large variety of historic computers will be represented in the exhibit hall for live demonstrations by their owners.

- A vintage game station will be available for children and adults to play classic games on classic computer and game console systems.

- Two retrocomputing kit building classes will be held, plus continual, inexpensive introduction to soldering classes.

- Many luminous speakers and special presenters are now being scheduled.

The VCFSE is hosted and produced by the Computer Museum of America and the Atlanta Historical Computing Society.

One-day adult tickets to the VCFSE are \$10, with a two-day pass for \$15. Children ages 17 and younger are admitted free when accompanied by a parent or guardian. For hours, location, and other details, please visit <u>vintage.org/2013/southeast</u>

Contact:

David Greelish, Director, Vintage Computer Festival Southeast 1.0 david@classiccomputing.com

Best, David Greelish

- Computer Historian, Writer, Podcaster & Speaker

- Founder of the Atlanta Historical Computing Society

http://about.me/davidgreelish

Director of the Vintage Computer Festival Southeast 1.0 - 4/20 & 4/21, 2013 <u>http://vintage.org/2013/southeast/</u>

The Apple Pop-Up Museum

A large premier exhibit will welcome each attendee as they enter the Festival - The Apple Pop-Up Museum - which tells the story of how a small start-up company, founded in a garage by two young friends, became the leading consumer electronics and personal computer company in the world. The exhibit displays an exclusive collection of game-changing Apple personal computers and consumer electronic products while presenting the history of the company since its founding in 1976 to the present. An Apple I, the first disk][and controller card, original apple][, original Lisa and even a Xerox Alto are among the rare artefacts to be displayed, and much, much more. Within the 6,000 square feet of display space that this premier exhibit occupies will be the following rooms: Pre-Apple Room, Apple I Room, apple][Room, Turmoil Years Room, No Founders Left Room, Jobs' Come Back Room, Ive's Colours Room, iPod/iPhone/iPad Room, The Timeline Lounge and Apple's Present to the Future Room.

Vintage Computer Festival Southeast Features

Dozens of exhibitors from all over the region, plus many from other parts of the country. A large variety of historic computers will be represented in the exhibit hall for live demonstrations by their owners.

A vintage game station will be available for children and adults to play classic games on classic computers and game console systems.

Two retrocomputing kit building classes will be held, plus continual, inexpensive introduction to soldering classes.

Many computer industry luminaries and special presenters are now being scheduled.

Plus, lots more surprises!

Would you like to be notified of VCF events and activities? Sign up for our mailing list! http://www.vintage.org/maillist.php



NEWS



From: coplin2Sent: 16 February 2013 12:45To: Commodore FreeSubject: [64hdd] New product from the maker of 64HDD

Hi All,

As my kids grow up I decided to give them an interest in electronics and coding, as a back-up to their rather healthy interest in just playing games!

Introducing KodeKLIX and the PUP; a hand-held gaming console. <u>www.kodeklix.com</u>

The PUP is a simple hand-held console that provides the key elements of a game system – LCD screen, sound and user control – in a handy pocket sized package. It was Winner of the November 2012 PICAXE Project Prize.

The PUP is based around a 20pin PICAXE microcontroller its amazing what you can do these days with just one chip! The current version uses the 20M2, but the pin assignment

TND NEW GAME SUECK COMPO GAME

You will either love or hate SEUCK but either way here is another release for the SEUCK catalogue of game releases for the Commodore 64

Quick history lesson courtesy of the TND website

In 1987, Sensible Software produced a utility called The Shoot Em Up Construction Kit. This program allowed people to write their own games without the aid of any programming knowledge. All you were able to do with SEUCK was draw your own players, enemies, create your own background and of course transform it all into a standalone game. SEUCK has been the main culprit for so many shoot 'em up games on the Commodore 64. If you take a look at Gamebase 64, and search "Created with SEUCK", you will get hundreds and hundreds of SEUCK games. Some good and quite a lot of terrible ones as well. SEUCK could only create vertical scrolling shoot 'em up games, but people even had original ideas for SEUCK games, which were made possible. In 2008, the Sideways Scrolling SEUCK was born. Here are some examples of standard SEUCK and Sideways SEUCK creations.

http://csdb.dk/release/?id=115066&rss

have been selected to allow an older 20M or more powerful 20X2 chip to also be used.

Several games have already been coded so far including cut-down clones of retro classics like Invaders, After-Burner and Crazy Taxi!

The apps are written in PICAXE BASIC, but to help manage the gaming and hardware elements I have also created a development tool called KodeKLIX. In addition to use as a gaming platform, it can be used for a range of other hardware / software projects, and expanded through its ports.

KodeKLIX software and manuals can be downloaded, and you can also purchase pre-assembled PUP boards, readyto-go kits and expansions.

Enjoy! Nick <u>www.64hdd.com</u> <u>www.kodeklix.com</u>

Released At :

SEUCK Compo 2013 http://www.tnd64.unikat.sk/Seuck Compo 2013.html

Credits :

Code....Case of Entropy, Padua, The AncientTempleChris YatesMusic....Pievspie of RubberlandPRI of Oxyron,The Imperium ArtsGraphics....Pievspie of RubberlandDesign....Pievspie of RubberlandLoader....Martin Piper

Instructions:

Battle your way through the darkest most fearful place imag-

inable your own mind clash with repressed memories,career struggles and personal vices to overcome the ultimate foe yourself so climb aboard the 'mind craft' and prepare to face The Dark Within.



NEWS

64 COMMERCIAL (AMATEUR)

-----Original Message-----From: Robert Bernardo Sent: 18 February 2013 02:12 To: commodorefree.com Subject: -64 commercial (amateur) (Was: FCUG meeting -Sunday,Jan. 20...)

Hi, everybody, On Mon, January 28, 2013 7:03 pm, I wrote:

> The first photos of our event are at

> http://retro-link.blogspot.com/2013/01/fcugcelebrates-sx-64-30th-anniversary.html

> On that page, there is also a link to my summary of the meeting.

- > Dick Estel has posted his photos of our event at
- > <u>http://www.dickestel.com/images/fcug298.jpg</u>
- > <u>http://www.dickestel.com/images/fcug291.jpg</u>
- > <u>http://www.dickestel.com/images/fcug292.jpg</u>
- > http://www.dickestel.com/images/fcug296.jpg
- > (which are all part of
- http://www.dickestel.com/fcug.htm)

> For more reports of photos from other groups around the world, go to

> http://c64.berrydejager.com

In January we filmed our Commodore SX-64 video over the course of 2 days. After 8+ hours of editing, it has finally been posted! It was filmed as a tribute to the original SX-64 video that is at

http://www.youtube.com/watch?v=5PygDf6E940



To see our commercial, go to

http://blip.tv/file/6515543 or http://youtu.be/44QiqtxvDy8

> Hope you enjoy it, Robert Bernardo



Due to public demand, I've edited the commercial to include a woman (yes, men wanted a woman in the commercial, just like in the original 1980's commercial). So, after 3 more hours of editing, I've tweaked the commercial to v2. You can see it at

http://blip.tv/file/6519725 or http://youtu.be/NZ4C71W2A30



Truly, Robert Bernardo



An Epic Arcade-Adventure For The Commodore 64!



POWERFUL DERATER START SHELLING RELEVAN

Actual C64

"The most ambitious release from Psytronik yet! A superb arcade-adventure featuring sumptuous packaging. An unmissable C64 release!" GAME FEATURES: Massive Map To Explore . Stunning Animation Searchable Objects . Atmospheric Soundtracks Detailed Background Graphics . Magic Effects Separate Animated Intro + End Sequences Spawn Points . Spirit Stone Puzzle A3 Poster/Map . Companion CD

UNCEASH THE BEAST FROM YOUR CG4! now Available For C64 on Tape, Disk, Cartridge + Digital Download



PREMIUM EDITION

www.rgcd.co.uk

ASSEMBLOIDS RGCD CARTRIDGE GAME REVIEW

Assembloids Page: <u>http://www.rgcd.co.uk/2013/02/assembloids-c64-2013.html</u>

Notes about the Download of the game from RGCD

The retail version of Assembloids is currently not available for free download, but if you are interested in trying the game you should check out the RGCD Competition version. Download the Competition Version of Assembloids in .crt/.prg format EMULATOR PACKAGE! Download the game ready-to-run combined with the Windows 32-Bit version of the VICE emulator

History

in 2012, RGCD collaborator iLKke (Ilija Melentijevic) wanted to enter a game in the16KB Cartridge Development Competition, he decided to create a version of Photon Storm's Quartet game. For the Commodore version it was decided to rename the game to Assembloids. During the development Conrad (Owen Crowley) contacted to help with music and game sound effects, the game was submitted to the RGCD 16KB Cartridge Game Development competition and it was given 2nd place. The game was then further tweaked and new features added to create a RGCD cartridge release

HISTORY LESSON OVER AND ON WITH THE PLAYING

After the game has loaded it will go through the a sequence of (logo, 'credits', 'how to play' and a short demo). Once you have had enough of this you can Press fire on your joystick (plugged into port 1 or 2) to start the game. At this point the title music stops and a countdown timer starts.

You (the player) must assemble part faces using the tiles that are dropped at random into the central window, to move the tiles you push the joystick in the direction you want the tile to move, you have to move the piece before the timer led runs out, this timer is shown running around the centre tile. You have 4 faces to make, these can be from different coloured tiles, although to gain more points you must complete the faces with the same coloured tiles.

Of course the game gets faster and faster as you progress. If you move illegally (in that you try to move on top of another tile) you will loose a life, the number of remaining lives are shown in the top left of the screen (with the word lives) and your current score is shown top left (where it says score). The pieces all seem to be place able however due to time and the pressure imposed on the player you will make mistakes as the game speeds up.

You gain 10 points for a tile coloured mixed face, 40 points for a part mixed face and 100 points with one tile out of place. And a complete face scores 300 points with another 500 points and an extra life when you clear the board! At the end of the game you will be given a four digit CODE This corresponds to the current HIGH SCORE. note this code down; and together with the high score it can be re-entered next time you load the game (retail version only, so that's an



incentive to buy) you can attempt to beat your previous score by pushing the joystick up on the 'how to play' screen and enter the code and high score via the joystick, you can also validate your high score claims in web forums.

The real skill is to get all the faces made from the same coloured parts



Here I have 2 greens and 1 red and a missing piece so at the moment on this guy I am not doing to well am I !

Again the RGCD team have pulled together a rather neat package with full manual for the game and full colour box and even a sticker to show to your friends. The presentation is faultless!

I am judging this on the Commodore version rather than it being a remake of the original game; and as such my views are on the Commodore version. I also realise this will be an acquired taste game, if you love Tetris style puzzlers then this could be a game to look out for. Its also not a game you will play for hours and hours its one of those quick blast titles, or a game to show off on when everyone is drunk.

The game is repetitive by nature and doesn't seem to hold extra content as you play hence the lower score, however at an event party or with friends then the game will shine, you can of course show how good you re are by uploading your code to the internet (although it won't be long before this part is cracked)

Music	7/10	Overall
Graphics	7/10	7/10
Gameplay	7/10	// 10

COMMODORE FREE REVIEW OF Spike/MineStorm Cartridge

INTRODUCTION

Following last year's authorised cartridge release of Fortress of Narzod Retro Gamer CD has put together 2 more classic Authorised games "MineStorm and a rather strange platform game called "Spike" These games were originally developed exclusively for the Vectrex console, but after various negotiating with Jay Smith of Smith Engineering/Western Technologies (via his son Spencer) RGCD and TRSI now present the official C64 conversions.



both games are PAL and NT-SC compatible and should work on C64, C128 and C64GS (as no keyboard is needed. The screen size is slightly reduce on NTSC machines but doesn't affect the game play in the slightest. A SID 8580 chip is also recommended but not a necessity

After the main title and the option to select either spike or MineStorm which can be done via a joystick, hence the reference to the title working in the c64GS you start your selected game

MINESTORM

MINESTORM (GCE 1982)

The transport lanes of intergalactic space have been seeded with mines from an alien vessel. Use your mine destroying blaster to blow up the mines before they annihilate you! You may survive the floating mines, but beware of the fireball, magnetic, and treacherous fireball-magnetic mines... 13 fields, each one more difficult, await you!

rotates mine destroying ship
escape (hyperspace)
thrust
fire
pause
restart game

HISCORE SAVING

If you have a disk drive attached to your C64 or C128, both Spike and MineStorm can be set to automatically save your game scores to disk.

To enable score saving, from the boot menu you can move the cursor at the bottom of the screen left or right with the joystick. Simply select the correct device number for your drive, and press fire to select the game you wish to load as normal.



Apparently this is an official Commodore 64 conversion of the original vertex classic game of the same name .

The game starts with some arpeggio ringtone and background synth sounding music, erm well I never was good at describing sound and music in a review. If left the game will scroll through the instructions / Credits pressing the fire button takes us into the game



COMMODORE FREE REVIEW OF Spike/MineStorm Cartridge

The music is pumping out some techno electronic synth pop and really fitting the game, all the sound effects are excelled, having never played the original I cant comment on how authentic the game actually is to the original title as I have seen it only once in the "flesh"; and a few times on video, the version I have seen though have much better explosions! However judged as a standalone Commodore release this is a good one!

The graphics are smooth and the game play well thought out, the game looks and plays like an asteroid classic (for those unaware of the original release) and has some lovely vector style animations to take you to the levels even when you die and have to enter your high score its impressive.

If you are unaware of asteroids then the game play is simply this

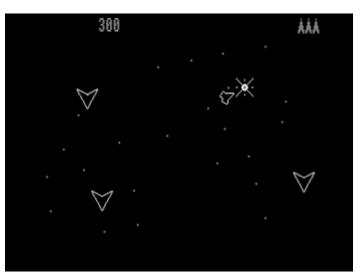
You are a ship in the centre of the screen you can move forward using thrusters and rotate left and right and of course fire, in this game pressing down hyperspaces you to another part of the screen but very FAST!


You shoot boulders or asteroids; as you shoot them they split into two smaller boulders; do this enough and they will disappear, at random a space craft will appear; shoot this to gain a bonus, sitting in one place isn't an option as the boulders "float around" and will hit you

Vectrex version of Minestorm Not the explosions are much more dramatic, However the overall feel of the game seems to be the same; and While it may not be as some would say a 100% accurate conversion of the game; if you look at it from a standalone Commodore game release it ranks up there with some of the best









SPIKE

SPIKE (GCE 1983)

Our lovely and innocent heroine, Molly, has been kidnapped by the evil Spud! You will hear her cry "Eek! Help, Spike!" as he drags her away. Only Spike can save her from this awful fate. As soon as Spike kicks open the door to the villain Spud's hideaway shouting "Oh, no! Molly!", the game field appears. Spike enters on the bottom catwalk... and then YOU have control of him!

Controls

Hold fire and left:	Kick left
Hold fire and right:	Kick right
Hold left and fire:	Jump left
Hold right and fire:	Jump right
Press space:	pause game
Press run/stop:	restart game

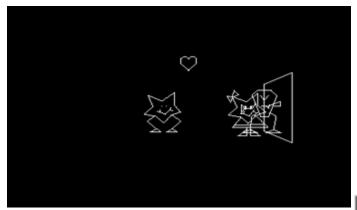
Left to its own devices; the game rolls around the instructions/intro and high scores and the enemies guide and splash screens about its creators.



Pressing the fire button starts the game

First our hero loses his girlfriend in a small animated intro Then we move on to the game

Again I have only seen this on the vertex; on a video and not



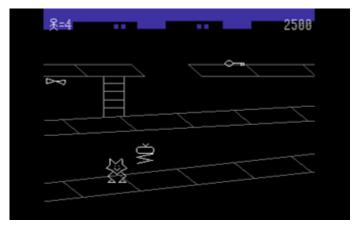
in the "flesh" so can't really comment about the conversion I will however review this again as a standalone Commodore release

THE GAME OBJECT

You have to move around platforms using the help of ladders to move up and down platform levels and obtain a key; then move to where our hero's girlfriend is locked up and kick the cage open You must jump large areas without platforms and can move the ladders with the help of the joystick.

The music is great; nice and bouncy and the sampled sounds are good; "DARN IT"; our hero says as he loses a life, very amusing! I didn't like this as much as the Minestorm conversion but I am sure it will have its fans, and as I haven't played the original I can only comment on the game as a Commodore release. As a Commodore title its quite original and unique!

It may not look like much but some considerable effort has gone into constructing these minimal wire frame graphics, it looks very similar to the Vectrex version apart from the splash of colour, it may not be 100% accurate; but who cares because as it is never the less a polished release



CREDITS

MineStorm and Spike are copyright GCE 1982-1983. C64 conversions by TRSI, 2010-2013. Published on 64KB C64 cartridge by RGCD, 2013.

Code & Graphics: Audio: Menu Graphics: Cover Artwork: Cartridge: NTSC Testing: PAL Testing: Peiselulli (TRSI) Linus (TRSI) Veto (Oxyron) Kay Failla (BitFellas) Tim Harris Warlock (Arkanix Labs) Warlock (Arkanix Labs) Heavy Stylus (RGCD)

Many thanks to Jay and Spencer Smith for authorising these games as official C64 conversions of the Vectrex classics.

LINKS

For more information on the team involved in this C64 conversion, visit:

www.rgcd.co.uk	www.trsi.de		c64pixels.com
Music	7/10	0	verall
Graphics	7/10		110
Gameplay	7/10		

COMMODORE FREE REVIEW THE LAST AMAZON TRILOGY AFFECTIONATELY CALLED THE LA TRILOGY



ERM its a trilogy with 4 parts,

Not much to say on the title screen; just select an option you want to play or watch the into. The music is suitable for the type of game your about to play; and complete with what sounds of things like crickets clicking and of course the ubiquitous gunfire. The into sets the scene; and story line for the game series, I couldn't find a way out of the into; so I had to reboot my machine to get the menu back, anyone enlighten me on a method to do this without the rebooting would be welcomed. If left the intro rolls through and then repeats from the beginning, it's worth watching and of course sets the scene for the trilogy.



LAST AMAZON INTRO



THE LAST AMAZON

In the early 1990s, an energetic young UNICEF worker travelled to the remotest parts of South America's rain forests. Her job was to carry out a vaccination program among some isolated Indian tribes. She carried with her a rifle, a bulletproof vest, a bag of vaccines and syringes, and a small short wave radio.

She was lost without a sign for five years. Player 1 controls The Last Amazon. Player 2 controls the trained Turkey Buzzard (armed with vicious short-range attack claws).

Stage 1: Defend your village from drug dealers and fight your way to the narcotics factory.

Stage 2: Your village has been destroyed! Infiltrate the army base to free the captured villagers.

Stage 3: You have been captured by the military! Escape from the enemy camp and free other captives as you go. Stage 4: Battle in the treetops against the enemy helicopter and jetpack troopers!

HINTS & TIPS

- Look out for power-ups in the landscape these will improve your score and armaments.
- Kill enemies in watchtowers before moving onwards.
- To climb fences, find damaged sections and waggle joystick left and right while moving upwards.
- Learn to hide in the undergrowth. This is very useful when attacked from behind.
- The TURKEY BUZZARD is best used if it follows in the wake of The Last Amazon. Why not let a friend join in and help you steer it.
- When everything else fails, RUN FOR COVER!

COMMODORE FREE REVIEW THE LAST AMAZON TRILOGY

The intro screen shows

A not really suitable techno warble intro sounds out; the music doesn't seem to loop, the tune is OK but not really fitting to the game

With the words press space so I did!

You now have a menu with a more suitable sound track fitting the game, slow and plenty of hi hat clicking action, that warbled synth is still there though!

Pressing fires takes you into the game

If you are a SUECK fan then this is a game for you! released by Psytronik software and created by Alf Ynge with the help of Richard Bayliss adding extensions and enhancements, this game is one person (well OK you can have two players) against the world type of game where you possess a gun, collect various items and shoot the enemies on a top down scrolling landscape; this is the first game in the series (erm hence the title last Amazon 1)

You are deep in the jungle and surrounded by enemy troops, as a single player you move around shooting ala commando style collecting power ups and shooting the enemies. It's quite fast and surprisingly entertaining; especially when you think this is just a SEUCK game, again both Alf and Richard have mastered the SEUCK engine to perfection pushing it way beyond its capabilities, both these guys can really pull the best features out of the game design engine.

Not sure about the two guys waving on the start screen as I couldn't do anything with them; but the hut in the centre has something to collect, the movement paths of the enemies are well thought out and so too is the fact that some of the enemies seem to turn round and come back on themselves, of course it's a trick but the illusion is a good one;

LAST AMAZON 2

After her ordeal in the Amazon jungle, she left her adopted tribe. She moved to a small desert town in Arizona, USA and found new friends who she came to call family. Finally she had peace in her life...

But a South American drug lord, whose drug factory she had destroyed, wanted revenge. He sent an army of mercenaries and hit men to raze the town to the ground and kill her. Now she must defend the town and herself as The Last Amazon ... One last time?

Player 1 controls The Last Amazon.

Player 2 controls The last Amazon's dog, with limited attack range.

HINTS & TIPS

• Look out for power-ups in the landscape.

• The drug lord's hitmen can hide behind corners and cactuses. Look carefully for their hiding places, and shoot them twice to stop them.

• Hide behind cactuses to avoid the fast-running mercenaries.

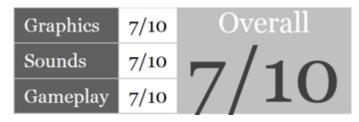
and in the early game play tricked me enough to kill me straight away as I lay in ambush mode for the next enemy coming down; of course any soldier knows he has to watch his rear!

Lots of enemies and gunfire slow the SEUCK engine down;



but it's all carefully crafted here; as you would expect with 2 expert veterans at the programming helm.

Surprisingly good, its better then you first imagine, don't let the SEUCK engine put you off at least having a look.



• Sandbags in the landscape will stop bullets.

• Send out the dog ahead of The Last Amazon to attack hard-to-reach enemies.

• In the mountains, find the safest footpath leading to the top.

• Timing your shotgun blasts is essential to success! So with no way to quit the first part I had to reload the game and select option 3 to load the second part of the trilogy



INTRO

More music to accompany this intro screen, it sound quite military at first with the hi hats and snare drum punting out a marching beat; but as the music and warbling synths come in; its more like an A-Team tribute (although not as in this case here) Ermm

OK

moving swiftly on then,

again the music doesn't loop; so you could sit in silence and look at the picture or just press space to play the game !

Of Curse Doing so



LAST AMAZON 2

LAST AMAZON SE



LOADEM UP

Anyone who wishes she was facing the other way round obviously doesn't get out much! Again some music plays although not really in keeping with the Amazon theme it's more fast paced almost a techno styleeee

Pressing SPACE then....

Ahhh we see a sideways scroller is used for this

Darn it I should have done the latter as I have sat here for well over an hour in silence and looking at a loading screen.. OK space pressed

Again we have the menu and the music starts, it's more of the same really starting inside this time; then moving out into the desert. You collect various bonuses and power ups, the speed of the action is up there and the amount on screen for a SEUCK Game is amazing; of course be it with enhancements; its almost like SEUCK wasn't used at all! Its fast and furious, and the inside section where you have to navigate corridors is well thought out; with enemies blocking walkways and making it almost impossible to move, as with all SEUCK engines though learning the enemies movement patterns is the key to finishing the game. Great stuff though! If you have ever tried your hand at creating a SEUCK game of any quality you know how much effort and time is needed; and it shows with this game.

LAST AMAZON SE

OK its time for something a little different again I reboot to get the menu back, it really is a pity there is no way to do this in the game but...

Graphics	7/10	Overall
Sounds	7/10	7/10
Gameplay	7/10	//10

Time for something special, and for UK. readers no its not mister tumble! although he does seem to be on everything these days that's released by the BBC,

maybe he is cheaper than anyone else, I dare you to say he isn't funny though! Heck I paid good money to see him live.. OK moving on then ..

THE LAST AMAZON SPECIAL EDITION

As an extra bonus the disk also contains the THE LAST AMA-ZON - SPECIAL EDITION. This is a special SIDEWAYS SCROLLING version of the first Last Amazon adventure created exclusively for this compilation by Alf Yngve in 2008!

Player 1 controls The Last Amazon.

Player 2 controls the native tribe member (armed with a blow-pipe).

On the title screen move joystick UP/DOWN to select ingame music or SFX.

Move joystick LEFT/RIGHT to select 1 or 2 player game.

HINTS & TIPS

The player 2 character (native) is unreliable and may go into hiding at any time. Save him for when he is needed.
The player can climb trees and fallen logs.

- The player can climb trees and fallen logs.
 The Last Amazon refuses to shoot wild animal
- The Last Amazon refuses to shoot wild animals so avoid them when they appear.
- You can play by stealth or rush into battle you choose!
- Scoring 10,000 points will award you an extra life.

At the title screen we are treated to an oriental style music composition, more in keeping with an Amazon style, well more in keeping than the techno beats of the main loading screen. We are back in the jungle again but it feels more fluid somehow than the first; and our fire-power has been greatly enhanced, lots of things happening on screen and of course that can compromise speed; but again its pulled off well and doesn't spoil the game, the cars are great although it does seem odd navigating around an enemy and then walking up to him and shooting him in the back. That's the problem with SEUCK you have no artificial intelligence to add into the game, your enemies follow a set of guidelines or movement and these are preset.

So again learning the movements can win the game, it's a very good effort; and being sideways it breaks up the monotony of a top down scrolling landscape.

Not everyone will like SEUCK, if you don't you wouldn't buy the series would you! If you are a fan or haven't seen what the software can do (al be it with enhancements) this is a good place to look for shooting action and of course Artistic impressions of ladies from the Amazon!

THE LAST AMAZON TRILOGY CREDITS

Concept, stories, artwork, graphics, sfx and game designs by Alf Yngve. In-game enhancements + additional design by Shaun Coleman. Front-end + additional coding by Richard Bayliss. Music by Tonka, Warren Pilkington & Richard Bayliss. Disk menu coding & music by Richard Bayliss. Loading screens & packaging by Jason 'Kenz' Mackenzie.





lssue 68 2013

Editor Nigel Parker

Spell Checking Peter Badrick

Text & HTML Conversion Paul Davis

> D64 Disk Image Al Jackson

> > PDF Design Nigel Parker

Website

www.commodorefree.com Email Address commodorefree@commodorefree.com

Submissions

Articles are always wanted for the magazine. Contact us for details .We can't pay you for your efforts but you are safe in the knowledge that you have passed on details that will interest other Commodore enthusiasts.

Notices

All materials in this magazine are the property of Commodore Free unless otherwise stated. All copyrights, trademarks, trade names, internet domain names or other similar rights are acknowledged. No part of this magazine may be reproduced without permission.

The appearance of an advert in the magazine does not necessarily mean that the goods/services advertised are associated with or endorsed by Commodore Free Magazine

Copyright Copyright © 2013 Commodore Free Magazine